New Constructs®

PREDICTIVE FUND RATING

01/10/12

NAV as of 01/09/12: \$427.75

ACEHX - Neutral Rating

Invesco Van Kampen Exchange Fund





- <u>Predictive Ratings</u> enable smarter investing by assessing the key drivers of fund performance.
- Stock-picking (<u>Portfolio Management</u>) and fund expenses (<u>Total Annual Costs</u>) drive investment performance.

Fund Rankings

- 91st percentile of the 6000+ equity funds we cover.
- 238 out of 977 Large Cap Blend funds.
- 8 of 42 ETFs in the same category rank better.

Investment Recommendation

- · We do not recommend investors buy ACEHX.
- · We expect the fund to continue performing in line with the market.
- ACEHX's Portfolio Management rating does not justify its Total Annual Costs.

Portfolio Management Rating Details

- ACEHX receives our Neutral rating because it overweights Neutral-orworse-rated stocks.
- · SPY, ACEHX's benchmark, receives our Neutral rating.
- Our fund analytics are based on aggregating our models and ratings for each fund's holdings.
- Our top-ranked stock ratings leverage key data from the financial footnotes for unrivaled research quality.

Portfolio Management Rating Breakdown

Business Strength

★★★ ☆	Quality of Earnings	Attractive
★★★ ★	Return on Invested Capital (ROIC)	12.44%

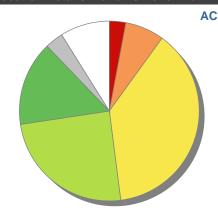
Valuation

***	Free Cash Flow Yield	-0.36%
★★★ ☆	Price to Economic Book Value	1.46
★★★ ☆	Market-Implied Duration of Growth	9 years

Fund Asset Allocation

★★☆☆ Cash Allocation 8.89% cash

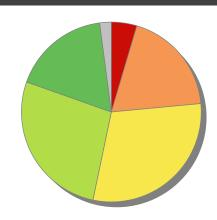
Allocation Details: Fund vs Benchmark - SPDR S&P 500 (SPY)



ACEHX Allocations SPY Allocations

2.95%	Very Dangerous ★☆☆☆	4.58%
7.02%	Dangerous ★★☆☆	18.92%
38.00%	Neutral ★★★☆☆	29.78%
24.64%	Attractive ★★★★☆	27.13%
15.22%	Very Attractive ★★★★	17.51%
3.28%	Unrated	2.08%
8.89%	Cash	

Holdings as of 10/31/11. Ratings as of 01/09/12.



Active Management Commentary

- · ACEHX allocates 9.97% of its value to Dangerous-or-worse-rated stocks while SPY allocates 23.51%.
- ACEHX allocates 39.86% of its value to Attractive-or-better-rated stocks while SPY allocates 44.63%.
- Investors should expect funds with higher Total Annual Costs to allocate more value to Attractive and Very Attractive Stocks and less to Dangerous and Very Dangerous stocks than alternative funds with lower costs.
- Active portfolio management of ACEHX adds value versus its ETF benchmark SPY.

Return - An	nual	al Top 5 Holdings		Key Mutual Fund Statistics			
Year to Date	1.93%	Air Products and Chemicals Inc	APD	Net Assets(mm)	\$56.80	Category	Large Cap Blend
1 Year	2.54%	Intel Corp	INTC	NAV	\$427.75	Mgmt Co	Invesco Funds
3 Year	14.82%	McCormick and Co Inc	MKC	Benchmark	SPY	Manager	Janet Luby
5 Year	4.43%	Exxon Mobil Corp	XOM	# of Holdings	31	Tenure	2004
Inception	9.92%	Merck & Co Inc	MRK	Initial Min	\$1,000	Inception	12/16/76

Data from Lipper, a Thomson Reuters Company, and New Constructs, LLC.

Details on Total Annual Costs Rating are on page 2.

New Constructs®

Total Annual Costs Rating and Ranking

Rating	Total Annual Rating Costs		Category Rank	
★★★ ☆	0.55%	97.05%	69 of 977	

This rating reflects all expenses, loads, fees, and transaction costs in a single value that is comparable across all funds.

Total Annual Costs Breakdown

	Annualized Values		
All Cost Types	ACEHX	Benchmark: SPY	
Front-End Load	0.00%		
Expense Ratio	0.55%	0.10%	
Back-End Load	0.00%		
Redemption Fee	0.00%		
Transaction Costs	0.00%		
Total Annual Costs	0.55%	0.10%	

- To justify its higher Total Annual Costs, ACEHX must outperform its ETF benchmark by 0.45% annually over 3 years or 0.45% annually over 10 years.
- This analysis assumes a 3-year holding period, the average for all funds.
- Transaction costs are assumed to be zero because the portfolio turnover ratio is unknown.

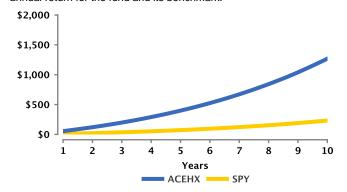
Data from Lipper, a Thomson Reuters Company, and New Constructs, LLC.

Reported Costs vs Benchmark: as of 12/31/10

	ACEHX	Benchmark: SPY
Front-End Load	0.00%	
Expense Ratio	0.50%	0.09%
Back-End Load	0.00%	
Redemption Fee	0.00%	

Accumulated Total Costs vs Benchmark

Accumulated Total Costs represent the dollar value of costs investors incur during a 10-yr holding period. Assumes a \$10,000 investment and a 10% annual return for the fund and its benchmark.



 3-year Accumulated Total Costs are \$198.65 for ACEHX and \$35.90 for SPY. 10-year Accumulated Total Costs are \$1,268.08 for ACEHX and \$232.49 for SPY.

Overview of Our Predictive Mutual Fund Rating System

New Constructs' <u>Predictive Fund Ratings</u> enable smarter investing by assessing the key drivers of future fund performance. We start by analyzing every fund holding based on New Constructs' stock ratings, which are regularly featured as among the <u>best by Barron's</u>. Next, we measure and rank the all-in costs of investing in a fund.

Intuitively, there are two drivers of future fund performance.

- 1) New stock-picking (Portfolio Management Rating) and
- 2) Fund expenses (Total Annual Costs Rating) drive investment performance

The figure below details the criteria that drive our Predictive Rating system for funds. The two drivers of our predictive rating system are Portfolio Management and Total Annual Costs. The Portfolio Management Rating (details here) is the same as our Stock Rating (details here) except that we incorporate Asset Allocation (details here) in the Portfolio Management Rating. The Total Annual Costs Rating (details here) captures the all-in cost of being in a fund over a 3-year holding period, the average period for all mutual fund investors.

	Portfolio Management Rating						
Predictive Rating	Business Strength		Valuation			Asset Allocation	Total Annual Costs Rating
	Quality of Earnings	Return on Invested Capital	FCF Yield	Price to Econ Book Value	Mkt-Imp Duration of Growth	Cash %	_
Very Dangerous ★☆☆☆	Misleading Trend	Bottom Quintile	< -5%	> 3.5 or -1 < 0	> 50	> 20%	> 4%
Dangerous ★★☆☆	False Positive	4th Quintile	-5% < -1%	2.4 < 3.5 or < -1	20 < 50	8% < 20%	2% < 4%
Neutral ★★★☆☆	Neutral EE	3rd Quintile	-1% < 3%	1.6 < 2.4	10 < 20	2.5% < 8%	1% < 2%
Attractive ★★★★	Positive EE	2nd Quintile	3% < 10%	1.1 < 1.6	3 < 10	1% < 2.5%	0.5% < 1%
Very Attractive ★★★★	Rising EE	Top Quintile	> 10%	0 < 1.1	0 < 3	< 1%	< 0.5%

01/10/12

New Constructs® - Profile

Incorporated in July 2002, New Constructs is an independent publisher of investment research that provides clients with consulting, advisory and research services. We specialize in quality-of-earnings, forensic accounting and discounted cash flow valuation analyses for all U.S. public companies.

How New Constructs Creates Value for Clients

- Superior Recommendations Our <u>stock-picks</u> consistently outperform. See our track record in our <u>stock-picking accolades</u> and <u>Proof Is In Performance</u> reports.
- 2. More Accurate Research Our <u>patented Research Platform</u> for <u>reversing accounting distortions</u> and <u>discounted cash flow analysis</u> leverages better data to deliver smarter research.
- 3. **Time Savings** We check the fine print in thousands of corporate filings so you don't have to. As reported by <u>Barron's</u>, our expertise in analyzing SEC filings delivers <u>Hidden Gems and Red Flags</u> that drive long-term stock-picking success.
- 4. **Transparency** We are proud to share the results of our analysis of over 50,000 10-Ks. See the <u>Corporate Disclosure Transgressions</u> report we provided to the SEC. Our reports detail all data and assumptions. Company Models enable users to change them.
- 5. **Objectivity** New Constructs is an independent research firm, not tied to Wall Street or investment banking services. See our <u>presentation to the Senate Banking Committee</u>, the SEC and many others in DC.

Our Philosophy About Research

Accounting data is not designed for equity investors, but for debt investors. <u>Accounting data must be translated into economic earnings</u> to understand the profitability and valuation relevant to equity investors. Respected investors (e.g. Adam Smith, Warren Buffett and Ben Graham) have repeatedly emphasized that accounting results should not be used to value stocks. <u>Economic earnings</u> are what matter because they are:

- 1. Based on the complete set of financial information available.
- 2. Standard for all companies.
- 3. A more accurate representation of the true underling cash flows of the business.

DISCLOSURES

New Constructs®, LLC (together with any subsidiaries and/or affiliates, 'New Constructs') is an independent organization with no management ties to the companies it covers. None of the members of New Constructs' management team or the management team of any New Constructs' affiliate holds a seat on the Board of Directors of any of the companies New Constructs covers. New Constructs does not perform any investment or merchant banking functions and does not operate a trading desk.

New Constructs' Stock Ownership Policy prevents any of its employees or managers from engaging in Insider Trading and restricts any trading whereby an employee may exploit inside information regarding our stock research. In addition, employees and managers of the company are bound by a code of ethics that restricts them from purchasing or selling a security that they know or should have known was under consideration for inclusion in a New Constructs report nor may they purchase or sell a security for the first 15 days after New Constructs issues a report on that security.

New Constructs is affiliated with Novo Capital Management, LLC, the general partner of a hedge fund. At any particular time, New Constructs' research recommendations may not coincide with the hedge fund's holdings. However, in no event will the hedge fund receive any research information or recommendations in advance of the information that New Constructs provides to its other clients.

DISCLAIMERS

The information and opinions presented in this report are provided to you for information purposes only and are not to be used or considered as an offer or solicitation of an offer to buy or sell securities or other financial instruments. New Constructs has not taken any steps to ensure that the securities referred to in this report are suitable for any particular investor and nothing in this report constitutes investment, legal, accounting or tax advice. This report includes general information that does not take into account your individual circumstance, financial situation or needs, nor does it represent a personal recommendation to you. The investments or services contained or referred to in this report may not be suitable for you and it is recommended that you consult an independent investment advisor if you are in doubt about any such investments or investment services.

Information and opinions presented in this report have been obtained or derived from sources believed by New Constructs to be reliable, but New Constructs makes no representation as to their accuracy, authority, usefulness, reliability, timeliness or completeness. New Constructs accepts no liability for loss arising from the use of the information presented in this report, and New Constructs makes no warranty as to results that may be obtained from the information presented in this report. Past performance should not be taken as an indication or guarantee of future performance, and no representation or warranty, express or implied, is made regarding future performance. Information and opinions contained in this report reflect a judgment at its original date of publication by New Constructs and are subject to change without notice. New Constructs may have issued, and may in the future issue, other reports that are inconsistent with, and reach different conclusions from, the information presented in this report. Those reports reflect the different assumptions, views and analytical methods of the analysts who prepared them and New Constructs is under no obligation to insure that such other reports are brought to the attention of any recipient of this report.

New Constructs' reports are intended for distribution to its professional and institutional investor customers. Recipients who are not professionals or institutional investor customers of New Constructs should seek the advice of their independent financial advisor prior to making any investment decision or for any necessary explanation of its contents

This report is not directed to, or intended for distribution to or use by, any person or entity who is a citizen or resident of or located in any locality, state, country or jurisdiction where such distribution, publication, availability or use would be contrary to law or regulation or which would be subject New Constructs to any registration or licensing requirement within such jurisdiction.

This report may provide the addresses of websites. Except to the extent to which the report refers to New Constructs own website material, New Constructs has not reviewed the linked site and takes no responsibility for the content therein. Such address or hyperlink (including addresses or hyperlinks to New Constructs own website material) is provided solely for your convenience and the information and content of the linked site do not in any way form part of this report. Accessing such websites or following such hyperlink through this report shall be at your own risk.

All material in this report is the property of, and under copyright, of New Constructs. None of the contents, nor any copy of it, may be altered in any way, copied, or distributed or transmitted to any other party without the prior express written consent of New Constructs. All trademarks, service marks and logos used in this report are trademarks or service marks or registered trademarks or service marks of New Constructs.

Copyright New Constructs, LLC 2003 through the present date. All rights reserved.