# Benefit from a Strong Labor Market with This Stock

Rising wages are great for workers, but they're bad for corporate profit margins. In 2017, profit margins hit a record high for the 21<sup>st</sup> century, but rising wage growth should cause those margins to regress back towards the mean.

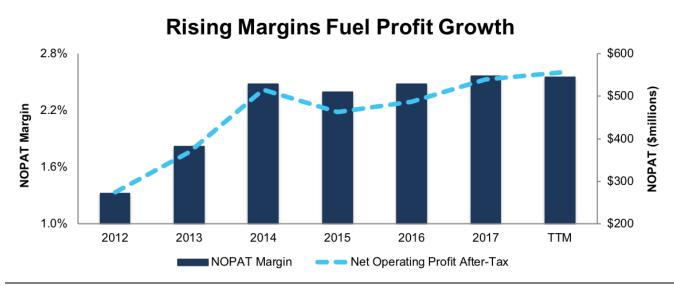
However, not all companies see their margins compressed when wages increase. Staffing firms benefit from a strong labor market due to the increased demand from their services. This economic tailwind, combined with a cheap valuation and high-quality corporate governance, makes ManpowerGroup (MAN: \$86/share) this week's Long Idea.

### **MAN's Rising Margins**

From 2012 to 2017, MAN grew after-tax operating profit (NOPAT) by 15% compounded annually, from \$274 million to \$539 million. NOPAT has risen further to \$556 million over the trailing twelve months (TTM).

As Figure 1 shows, this NOPAT growth has been the result of rising NOPAT margins, which have doubled from 1.3% in 2012 to 2.6% TTM.

Figure 1: MAN's NOPAT and Margins Since 2012



Sources: New Constructs, LLC and company filings

The company projects that its operating margin will continue to rise in 2018. Continued margin expansion should come from revenue rising faster than SG&A along with a shift in the mix of revenue to higher value business lines.

Rising margins have helped MAN improve its return on invested capital (ROIC) from 6% in 2012 to 10% in 2017.

#### ManpowerGroup Solutions Will Drive Growth

MAN operates in four primary business segments:

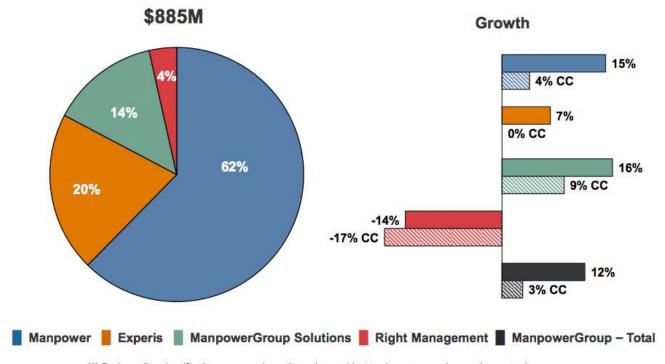
- Manpower provides staffing and recruitment services
- Experis provides outsourcing services for specific projects
- Right Management provides talent assessment and training
- ManpowerGroup Solutions provides recruitment process outsourcing (RPO) solutions to design and implement a company's entire recruitment strategy



Of the four segments, ManpowerGroup Solutions is the highest margin business, and it grew at a rate of 16% – 9% on a constant currency ("CC") basis – in Q1 2018. That growth rate was significantly higher than the ManpowerGroup Total of 12%, or 3% CC. See Figure 2 for details.

Figure 2: ManpowerGroup Solutions Drives Profit Growth

## Business Line Gross Profit – Q1 2018(1)



(1) Business line classifications can vary by entity and are subject to change as service requirements change.

Sources: ManpowerGroup Investor Relations

ManpowerGroup Solutions should continue to be a driver of growth and margin expansion for the company going forward, as the RPO market is projected to grow at a rate of 14% compounded annually through 2025.

Recruitment process outsourcing allows ManpowerGroup to leverage its relationships, expertise, and technology to implement recruiting processes for its clients that are more cost effective and better at identifying talent.

The millions of workers the company recruits every year gives it an enormous amount of valuable data it can analyze to identify which qualities are the best predictor of success for candidates, ways in which the recruitment process can be made more efficient, and what's the ideal compensation package for the employer to offer.

ManpowerGroup's scale also makes it economically efficient for the company to invest in tools such as chatbots and information-sharing platforms that reduce the amount of labor required in the recruitment process. These technologies allow the company to implement a process that is more efficient than what clients can design for themselves.

#### Scale Provides Significant Advantage

It's hard to compare MAN to its peers on the basis of profitability due to the fact that its competitors are primarily private companies, such Allegris Group, or European firms for which we do not have detailed models, such as Adecco and Randstad.

However, we can evaluate these companies on the basis of scale, which is a key advantage in the staffing and RPO industry. Larger companies benefit from economies of scale, more relationships, and larger datasets, all of which are key differentiators.



In the staffing industry as a whole, MAN is the third-largest company, with its \$22 billion in revenue placing it slightly behind Adecco and Randstad. These three companies are by far the largest in the industry, with Allegris in fourth, earning just \$12 billion last year.

In the RPO industry, ManpowerGroup Services is the largest provider and is <u>consistently ranked as a leader</u> in the industry for the breadth of its service and its technological superiority.

#### Fears of Automation and "Gig Economy" Are Overblown

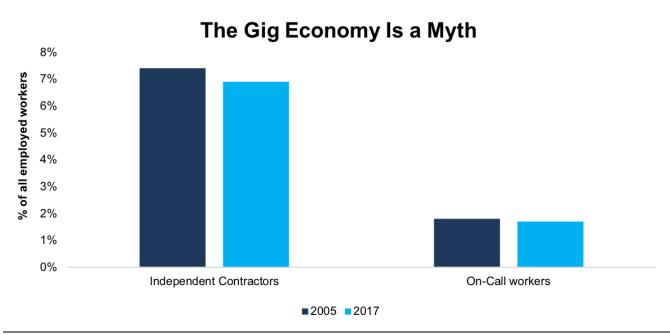
Long-term bears of the staffing industry are primarily concerned by two key issues: automation replacing human workers, and the "Gig Economy" leading all workers to become independent contractors and making staffing agencies obsolete.

The threat of automation, <u>as we've argued before</u>, is overblown. Machines will learn to replicate certain jobs currently done by humans, but we will also find new jobs for humans to do. This pattern can be observed throughout human history, and we see no reason to expect it to change.

Recent events have demonstrated the limitations of automation. Elon Musk, one of the biggest proponents of the idea that machines will someday replace all human labor, recently admitted that excessive automation at Tesla's (TSLA) factor was a mistake and that "humans are underrated."

Meanwhile, new data that has come out in the past few months has revealed that many parts of the gig economy are more hype than substance. While analysts talk about the "Uberization" of the economy, a recent report from the Bureau of Labor Statistics (BLS) shows that the percentage of people working as independent contractors has actually declined since 2005. Figure 3 has details.

Figure 3: Percentage of People Working as Independent Contractors or On-Call Workers: 2005 vs. 2017



Sources: Bureau of Labor Statistics

Only 6.9% of workers identified as independent contractors in 2017 compared to 7.4% in 2005. On-call workers also declined over that time, from 1.8% to 1.7%.

Before this year, the BLS had not performed this survey since 2005, which allowed the narrative of the gig economy to rise without any data to refute it. Now, the numbers clearly show this supposed shift has been overhyped. The traditional model of employment remains the dominant form of work, which means staffing and recruiting firms like ManpowerGroup will continue to play a key role.



#### Focus on ROIC Creates Shareholder Value

MAN's executive compensation plan takes necessary steps to properly align executives' interests with those of shareholders and drive efficient use of capital. 40% of MAN's executives' annual incentive awards are tied to ROIC.

The inclusion of ROIC means that MAN's executive compensation plan is still better aligned with creating shareholder value than many other plans in the market. There is a <u>strong correlation between improving ROIC and increasing shareholder value.</u> The focus on improving ROIC aligns interests of executives and shareholders and helps ensure prudent stewardship of capital.

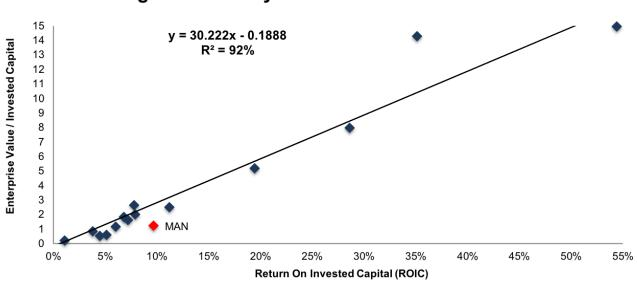
MAN has tied executive compensation to ROIC since 2014, and before that it had used <u>economic earnings</u> in its compensation plan dating back to 2000. Between 2000 and 2017, the company has grown economic earnings by 22% compounded annually.

#### Improving ROIC Correlated with Creating Shareholder Value

<u>Numerous case studies</u> show that getting ROIC right is an important part of making smart investments. Ernst & Young recently published a <u>white paper</u> that proves the material superiority of our forensic accounting research and measure of ROIC. The technology that enables this research is featured by <u>Harvard Business School</u>.

Per Figure 4, ROIC explains 92% of the difference in valuation for the 16 employment services companies under coverage. MAN's stock trades at a significant discount to peers as shown by its position below the trend line in Figure 4. MAN's enterprise value per invested capital (a cleaner version of price to book) of 1.2 implies that the market expects its ROIC to decline to below 5%.

Figure 4: ROIC Explains 92% Of Valuation for Employment Service Providers



## Regression Analysis Shows MAN Is Undervalued

Sources: New Constructs, LLC and company filings

If the stock were to trade at parity with its peer group, it would be worth \$221/share – an impressive 260% upside to the current stock price. That may be an overly high projection, but it shows just how cheap the current valuation is. Below we'll use our DCF model to quantify just how high shares could rise assuming conservative profit growth.

<sup>&</sup>lt;sup>1</sup> Ernst & Young's recent white paper "Getting ROIC Right" demonstrates the link between an accurate calculation of ROIC and shareholder value.



### **MAN Offers Significant Upside**

The market has overreacted to an earnings miss and fears of a trade war, leading the stock down over 30% so far in 2018. At its current price of \$86/share, MAN looks undervalued by any metric. MAN's P/E ratio of 10.2 is below the Industrials sector average of 23.2.

When we analyze the cash flow expectations baked into the stock price, we find that MAN holds significant upside potential. At \$86/share, MAN's price-to-economic book value (PEBV) ratio is 1.1. This ratio means the market expects PETS' NOPAT to only grow by 10% over the remaining life of the firm. This expectation seems overly pessimistic for a firm that has grown NOPAT by 15% compounded annually over the past five years and 9% compounded annually over the past 15 years.

If MAN can maintain fiscal 2017 pre-tax margins of 4% – benefitting from a reduction in its tax rate from 37% to 28% – and grow NOPAT by just 6% compounded annually for the next decade, the stock is worth \$132/share today – a 53% upside. See the math behind this dynamic DCF scenario here.

#### Earnings Beats and Macro Improvement Could Help Shares Rebound

With bear concerns about the future profitability of the business, MAN shares could soar should the company report earnings that beat expectations. We know the bottom line will benefit from a lower tax rate, and the continued growth of the RPO business combined with falling unemployment should be a further boost to profitability.

MAN reports earnings on Friday, July 20<sup>th</sup>. Favorable currency tailwinds and the lower tax rate, combined with the fundamental growth drivers listed above, should help the company grow earnings significantly compared the same quarter last year.

Longer-term, the company will benefit if unemployment continues its downward trend. Investors have been concerned over the macroeconomic situation in Europe – where 66% of the company's revenue comes from – but so far there's been no break in the steady downtrend in the unemployment rate in the EU, which has dropped from 10.8% to 7.3% over the past five years.

#### A Growing Dividend and Potential Share Repurchases Offer 5.9 % Yield

ManpowerGroup has increased its annual dividend for the past eight years. MAN's annual dividend has grown from \$0.74/share in fiscal 2010 to \$1.01/share in 2018, or 4% compounded annually. The current dividend provides a 2.3% dividend yield. Best of all, MAN generates the necessary cash flow to continue paying its dividend. Over the past five years, MAN has generated a cumulative \$1.3 billion (23% of market cap) in free cash flow while paying about \$500 million in dividends.

In addition to dividends, MAN has the ability to return capital to shareholders via share purchases. In 2017, MAN bought back \$204 million of shares (3.6% of market cap). When combined with the 2.3% dividend yield, the total yield to shareholders could reach 5.9%.

### Insider Trading is Minimal While Short Interest Shows Pessimistic Expectations

There has been no insider activity over the past three months and insider activity has been minimal over the past 12 months, with 169 thousand shares purchased and 374 thousand shares sold for a net effect of 204 thousand shares sold. These sales represent less than 1% of shares outstanding.

There are currently 1 million shares sold short, which equates to 1.6% of the float and 1.4 days to cover.

#### Critical Details Found in Financial Filings By Our Robo-Analyst Technology

As investors <u>focus more</u> on fundamental research, research automation technology is needed to analyze all the critical financial <u>details in financial filings</u>. Below are specifics on the adjustments we make based on Robo-Analyst<sup>2</sup> findings in ManpowerGroup's fiscal 2017 10-K:

Income Statement: we made \$233 million of adjustments, with a net effect of removing \$6 million in non-operating income (1% of revenue). We removed \$119 million in non-operating income and \$116 million in non-operating expenses. You can see all the adjustments made to MAN's income statement here.

<sup>&</sup>lt;sup>2</sup> Harvard Business School features the powerful impact of our research automation technology in the case <u>New Constructs: Disrupting Fundamental Analysis with Robo-Analysts</u>.



Balance Sheet: we made \$2.2 billion of adjustments to calculate invested capital with a net increase of \$1.8 billion. The most notable adjustment was \$539 million in <a href="https://eff-balance.sheet\_debt\_due\_to\_operating\_leases">of sheet\_debt\_due\_to\_operating\_leases</a>. This adjustment represented 13% of reported net assets. You can see all the adjustments made to MAN's balance sheet <a href="https://eff-balance.sheet\_here">here</a>.

Valuation: we made \$1.7 billion of adjustments with a net effect of decreasing shareholder value by \$1.7 billion. Despites these adjustments, MAN remains undervalued.

#### **Attractive Funds That Hold MAN**

The following fund receives our Attractive-or-better rating and allocates significantly to ManpowerGroup.

1. iShares Edge MSCI Multifactor Industrials ETF (INDF) – 2.2% allocation and Attractive rating.

This article originally published on July 18, 2018.

Disclosure: David Trainer, Kyle Guske II, and Sam McBride receive no compensation to write about any specific stock, style, or theme.

Follow us on Twitter, Facebook, LinkedIn, and StockTwits for real-time alerts on all our research.



## New Constructs® - Research to Fulfill the Fiduciary Duty of Care

Ratings & screeners on 3000 stocks, 450 ETFs and 7000 mutual funds help you make prudent investment decisions.

New Constructs leverages the latest in machine learning to analyze structured and unstructured financial data with unrivaled speed and accuracy. The firm's forensic accounting experts work alongside engineers to develop proprietary NLP libraries and financial models. Our investment ratings are based on the best fundamental data in the business for stocks, ETFs and mutual funds. Clients include many of the top hedge funds, mutual funds and wealth management firms. David Trainer, the firm's CEO, is regularly featured in the media as a thought leader on the fiduciary duty of care, earnings quality, valuation and investment strategy.

### To fulfill the Duty of Care, research should be:

- 1. **Comprehensive** All relevant publicly-available (e.g. 10-Ks and 10-Qs) information has been diligently reviewed, including footnotes and the management discussion & analysis (MD&A).
- 2. **Un-conflicted** Clients deserve unbiased research.
- 3. **Transparent** Advisors should be able to show how the analysis was performed and the data behind it.
- 4. **Relevant** Empirical evidence must provide <u>tangible</u>, <u>quantifiable correlation</u> to stock, ETF or mutual fund performance.

### Value Investing 2.0: Diligence Matters: Technology is Key to Value Investing With Scale

Accounting data is only the beginning of fundamental research. It must be translated into economic earnings to truly understand profitability and valuation. This translation requires deep analysis of footnotes and the MD&A, a process that our <u>robo-analyst technology</u> empowers us to perform for thousands of stocks, ETFs and mutual funds.



### **DISCLOSURES**

New Constructs®, LLC (together with any subsidiaries and/or affiliates, "New Constructs") is an independent organization with no management ties to the companies it covers. None of the members of New Constructs' management team or the management team of any New Constructs' affiliate holds a seat on the Board of Directors of any of the companies New Constructs covers. New Constructs does not perform any investment or merchant banking functions and does not operate a trading desk.

New Constructs' Stock Ownership Policy prevents any of its employees or managers from engaging in Insider Trading and restricts any trading whereby an employee may exploit inside information regarding our stock research. In addition, employees and managers of the company are bound by a code of ethics that restricts them from purchasing or selling a security that they know or should have known was under consideration for inclusion in a New Constructs report nor may they purchase or sell a security for the first 15 days after New Constructs issues a report on that security.

### **DISCLAIMERS**

The information and opinions presented in this report are provided to you for information purposes only and are not to be used or considered as an offer or solicitation of an offer to buy or sell securities or other financial instruments. New Constructs has not taken any steps to ensure that the securities referred to in this report are suitable for any particular investor and nothing in this report constitutes investment, legal, accounting or tax advice. This report includes general information that does not take into account your individual circumstance, financial situation or needs, nor does it represent a personal recommendation to you. The investments or services contained or referred to in this report may not be suitable for you and it is recommended that you consult an independent investment advisor if you are in doubt about any such investments or investment services.

Information and opinions presented in this report have been obtained or derived from sources believed by New Constructs to be reliable, but New Constructs makes no representation as to their accuracy, authority, usefulness, reliability, timeliness or completeness. New Constructs accepts no liability for loss arising from the use of the information presented in this report, and New Constructs makes no warranty as to results that may be obtained from the information presented in this report. Past performance should not be taken as an indication or guarantee of future performance, and no representation or warranty, express or implied, is made regarding future performance. Information and opinions contained in this report reflect a judgment at its original date of publication by New Constructs and are subject to change without notice. New Constructs may have issued, and may in the future issue, other reports that are inconsistent with, and reach different conclusions from, the information presented in this report. Those reports reflect the different assumptions, views and analytical methods of the analysts who prepared them and New Constructs is under no obligation to insure that such other reports are brought to the attention of any recipient of this report. New Constructs' reports are intended for distribution to its professional and institutional investor customers. Recipients who are not professionals or institutional investor customers of New Constructs should seek the advice of their independent financial advisor prior to making

any investment decision or for any necessary explanation of its contents.

This report is not directed to, or intended for distribution to or use by, any person or entity who is a citizen or resident of or located in any locality, state, country or jurisdiction where such distribution, publication, availability or use would be contrary to law or regulation or which would be subject New Constructs to any registration or licensing requirement within such jurisdiction.

This report may provide the addresses of websites. Except to the extent to which the report refers to New Constructs own website material, New Constructs has not reviewed the linked site and takes no responsibility for the content therein. Such address or hyperlink (including addresses or hyperlinks to New Constructs own website material) is provided solely for your convenience and the information and content of the linked site do not in any way form part of this report. Accessing such websites or following such hyperlink through this report shall be at your own risk.

All material in this report is the property of, and under copyright, of New Constructs. None of the contents, nor any copy of it, may be altered in any way, copied, or distributed or transmitted to any other party without the prior express written consent of New Constructs. All trademarks, service marks and logos used in this report are trademarks or service marks or registered trademarks or service marks of New Constructs. Copyright New Constructs, LLC 2003 through the present date. All rights reserved.