STOCK PICKS AND PANS

10/31/18

Netflix's Momentum Has Run Out

Check out this week's **Danger Zone** interview with Chuck Jaffe of Money Life.

It appears that the Netflix (NFLX) <u>micro-bubble</u> might finally be bursting. We've been bearish on Netflix for a <u>long time</u>, but our conviction now is higher than ever. The <u>noise-trader</u> momentum driving the stock is evaporating, the company's mounting (and increasingly expensive) debt poses a significant near term liquidity risk, and the bull case remains full of holes.

Get the best fundamental research

Even after a large drop over the past few months, the expectations embedded in the stock price, i.e. its valuation, remain sky-high. As a result, Netflix (NFLX: \$290/share) is back in the <u>Danger Zone</u>.

Momentum Has Run Out

Noise traders drove NFLX up over 100% through the first half of 2018. Too many investors bought the story (pushed by Wall Street) that Netflix would become a dominant media company, and the stock would keep rising.

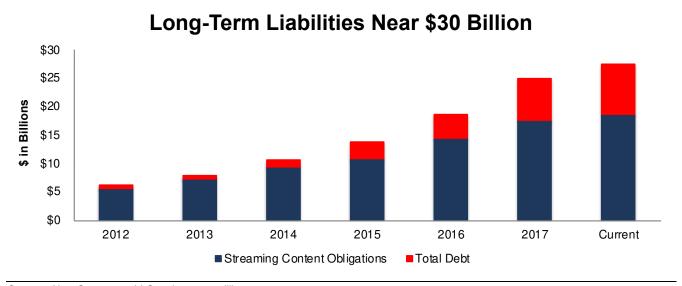
Over the past three months, however, the fundamentals are taking back the reins, and the stock is down over 30% from its high in mid-July. What's more, the stock pop from the recent earnings beat lasted only a couple of days. More investors see past the beats on earnings and subscribers to the highly negative <u>free cash flow</u> that threatens the long-term viability of the company.

The risk in the past with betting against Netflix was that noise traders would push the stock up on no real news. Now, we see the opposite as negative sentiment pushes the stock down after a positive earnings surprise.

Debt Keeps Piling Up

The most notable number from Netflix's latest earnings report is the company's trailing twelve months (TTM) free cash flow of -\$3 billion. This negative cash flow shows no signs of letting up. The company forecasts similar cash flow numbers for 2019, and they just announced <u>another \$2 billion bond offering</u>, their sixth debt raise of over \$1 billion in the past three and a half years. After this debt deal, Netflix will have over \$10 billion in debt, along with nearly \$19 billion in streaming content obligations for a total of nearly \$30 billion, per Figure 1.

Figure 1: Netflix's Debt and Content Obligations Since 2012



Sources: New Constructs, LLC and company filings



STOCKS PICKS AND PANS 10/31/18

Netflix's debt is getting more expensive as both interest rates and the company's leverage rise. Its latest offering received a junk rating and a higher interest rate of 6.375% vs. 5.875% for its previous debt raise.

Netflix is spending over \$12 billion on content this year alone. Add in ~\$5 billion in other operating costs, capex, and interest payments, and the company cannot fund its spending out of its projected \$16 billion in revenue this year.

To meet investors' expectations for subscriber growth, Netflix must continue big-time spending on content. Low interest rates have made this strategy viable, but, as interest rates rise, investors are tightening the leash on the rather large cash burn rate.

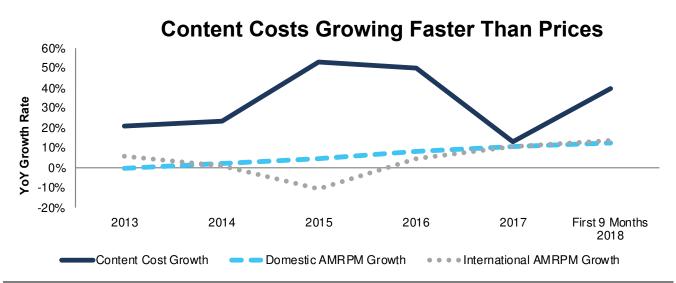
Bull Case Is Full of Holes

The bull case for Netflix relies on the idea that, in addition to rapidly growing its subscriber base, the company has the leverage to significantly increase prices. As evidence, bullish articles – such as this one from Ensemble Capital – point to a variety of price increases over the past few years that haven't stopped growth.

The flaw in this logic is that price increases have not brought any improvements in profitability. The firm's content costs have grown more than five times¹ as fast as Average Monthly Revenue per Paying Member. Netflix can only raise prices without alienating subscribers as long as it continues to give them content at prices increasingly below cost.

Through the first nine months of this year, revenue per member is up 12% domestically and 14% internationally year over year, but content spending is up a whopping 40%. Figure 2 has details.

Figure 2: Netflix's Price Increase and Content Spending Since 2013




Sources: New Constructs, LLC and company filings

Netflix doesn't have a competitive advantage in content creation, it's just willing to spend more without getting commensurate gains in revenue than anyone else. The amount of price increase required to make this business model work, i.e. generate enough cash flow, are far, far beyond what the company has achieved so far. We think they are far beyond what the company will achieve.

Netflix has been able to report significant increases in GAAP profits by <u>understating the content costs in earnings</u>. However, free cash flow tells a truer story of the company's profitability, which has only gotten worse over time, from -\$450 million in 2013 to -\$3 billion TTM.

Other businesses have had negative free cash flow during their growth period before evolving into high return businesses (think Walmart), but those companies were investing in assets with far longer shelf lives. Content is,

¹ Netflix's Average Monthly Revenue per Paying Member in its domestic segment grew by 6% compounded annually from 2013-2017, but its content spending grew 34% compounded annually over that same time.



STOCKS PICKS AND PANS 10/31/18

for the most part, not a long-term asset. Most shows and movies pique interests for, maybe 6-12 months. A Wal-Mart store can generate revenue, and believe it or not, cash flow, for decades. Netflix must keep spending on content to retain and attract more users, which makes it very challenging for the company to generate positive cash flows anytime in the near future.

Goldilocks Conditions Will Come to an End

Netflix's rapid growth and price increases over the past several years have come under perfect economic conditions for the company. Strong economic growth and falling unemployment increase the demand for the service while low interest rates help the company fund its huge content spending at cheap prices.

This perfect equilibrium won't last forever. As discussed above, Netflix already faces rising borrowing costs, and a recent OECD report suggests global growth may have peaked.

In addition to the potential for worsening economic conditions, Netflix's first-mover advantage in streaming video continues to decline. The company has held its perch as the largest streaming service through its high content spend, but it still faces the threat of increased competition from deep-pocketed companies like Apple (AAPL), Disney (DIS), and Amazon (AMZN).

As these companies increase the amount of content on their own streaming services, and as Disney and others pull their back-catalog off of Netflix, its relative value to consumers will decline.

To justify its valuation, Netflix will need to keep up its track record of price hikes and subscriber growth under less friendly economic conditions for many years. We're skeptical that it can accomplish this feat.

A Price Hike Is Already Priced In

Even after the recent drop in NFLX's valuation, any "pricing power" is more than fully priced in to this stock. For Netflix to justify its current valuation of ~\$290/share, the company must double its NOPAT margin to 17% (equal to Disney) and grow revenue by 30% compounded annually for 8 years. In year 8, it would be earning \$95 billion in revenue, which, if it doubled its average price to \$20/person/month, would give it 396 million subscribers, versus 137 million currently. See the math behind this dynamic DCF scenario. For comparison, we note that Disney's TTM revenue is \$58 billion.

We think doubling prices and maintaining such rapid member growth is overly optimistic. If Netflix can achieve NOPAT margins of 12%, halfway between its current margins and Disney's, and grow revenue by 20% compounded annually for 10 years, the stock is worth just \$137/share today, a 53% downside. In year 10 of this scenario, Netflix would have \$72 billion in revenue, which equates to 402 million subscribers at \$15/person/month. See the math behind this dynamic DCF scenario.

Notably, both scenarios assume Netflix's <u>invested capital</u> grows at only half the rate of revenue. This would be a dramatic shift from the past three years, when invested capital, driven mostly by additions to the streaming content library, grew at nearly double the rate of revenue – 55% compounded annually versus 29%.

To believe in Netflix at this price, you have to believe that the company can drastically increase its prices, reduce the growth in its content spending, and continue to grow its subscriber base at double-digit rates for nearly a decade. The stock's falling price shows that investors increasingly understand how unlikely this scenario is.

This article originally published on October 31, 2018.

Disclosure: David Trainer, Kyle Guske II, and Sam McBride receive no compensation to write about any specific stock, style, or theme.

Follow us on Twitter, Facebook, LinkedIn, and StockTwits for real-time alerts on all our research.





New Constructs® - Research to Fulfill the Fiduciary Duty of Care

Ratings & screeners on 3000 stocks, 450 ETFs and 7000 mutual funds help you make prudent investment decisions.

New Constructs leverages the latest in machine learning to analyze structured and unstructured financial data with unrivaled speed and accuracy. The firm's forensic accounting experts work alongside engineers to develop proprietary NLP libraries and financial models. Our investment ratings are based on the best fundamental data in the business for stocks, ETFs and mutual funds. Clients include many of the top hedge funds, mutual funds and wealth management firms. David Trainer, the firm's CEO, is regularly featured in the media as a thought leader on the fiduciary duty of care, earnings quality, valuation and investment strategy.

To fulfill the Duty of Care, research should be:

- 1. **Comprehensive** All relevant publicly-available (e.g. 10-Ks and 10-Qs) information has been diligently reviewed, including footnotes and the management discussion & analysis (MD&A).
- 2. **Un-conflicted** Clients deserve unbiased research.
- 3. **Transparent** Advisors should be able to show how the analysis was performed and the data behind it.
- 4. **Relevant** Empirical evidence must provide <u>tangible</u>, <u>quantifiable correlation</u> to stock, ETF or mutual fund performance.

Value Investing 2.0: Diligence Matters: Technology is Key to Value Investing With Scale

Accounting data is only the beginning of fundamental research. It must be translated into economic earnings to truly understand profitability and valuation. This translation requires deep analysis of footnotes and the MD&A, a process that our <u>robo-analyst technology</u> empowers us to perform for thousands of stocks. ETFs and mutual funds.



STOCKS PICKS AND PANS 10/31/18

DISCLOSURES

New Constructs®, LLC (together with any subsidiaries and/or affiliates, "New Constructs") is an independent organization with no management ties to the companies it covers. None of the members of New Constructs' management team or the management team of any New Constructs' affiliate holds a seat on the Board of Directors of any of the companies New Constructs covers. New Constructs does not perform any investment or merchant banking functions and does not operate a trading desk.

New Constructs' Stock Ownership Policy prevents any of its employees or managers from engaging in Insider Trading and restricts any trading whereby an employee may exploit inside information regarding our stock research. In addition, employees and managers of the company are bound by a code of ethics that restricts them from purchasing or selling a security that they know or should have known was under consideration for inclusion in a New Constructs report nor may they purchase or sell a security for the first 15 days after New Constructs issues a report on that security.

DISCLAIMERS

The information and opinions presented in this report are provided to you for information purposes only and are not to be used or considered as an offer or solicitation of an offer to buy or sell securities or other financial instruments. New Constructs has not taken any steps to ensure that the securities referred to in this report are suitable for any particular investor and nothing in this report constitutes investment, legal, accounting or tax advice. This report includes general information that does not take into account your individual circumstance, financial situation or needs, nor does it represent a personal recommendation to you. The investments or services contained or referred to in this report may not be suitable for you and it is recommended that you consult an independent investment advisor if you are in doubt about any such investments or investment services.

Information and opinions presented in this report have been obtained or derived from sources believed by New Constructs to be reliable, but New Constructs makes no representation as to their accuracy, authority, usefulness, reliability, timeliness or completeness. New Constructs accepts no liability for loss arising from the use of the information presented in this report, and New Constructs makes no warranty as to results that may be obtained from the information presented in this report. Past performance should not be taken as an indication or guarantee of future performance, and no representation or warranty, express or implied, is made regarding future performance. Information and opinions contained in this report reflect a judgment at its original date of publication by New Constructs and are subject to change without notice. New Constructs may have issued, and may in the future issue, other reports that are inconsistent with, and reach different conclusions from, the information presented in this report. Those reports reflect the different assumptions, views and analytical methods of the analysts who prepared them and New Constructs is under no obligation to insure that such other reports are brought to the attention of any recipient of this report. New Constructs' reports are intended for distribution to its professional and institutional investor customers. Recipients who are not

New Constructs' reports are intended for distribution to its professional and institutional investor customers. Recipients who are not professionals or institutional investor customers of New Constructs should seek the advice of their independent financial advisor prior to making any investment decision or for any necessary explanation of its contents.

This report is not directed to, or intended for distribution to or use by, any person or entity who is a citizen or resident of or located in any locality, state, country or jurisdiction where such distribution, publication, availability or use would be contrary to law or regulation or which would be subject New Constructs to any registration or licensing requirement within such jurisdiction.

This report may provide the addresses of websites. Except to the extent to which the report refers to New Constructs own website material, New Constructs has not reviewed the linked site and takes no responsibility for the content therein. Such address or hyperlink (including addresses or hyperlinks to New Constructs own website material) is provided solely for your convenience and the information and content of the linked site do not in any way form part of this report. Accessing such websites or following such hyperlink through this report shall be at your own risk.

All material in this report is the property of, and under copyright, of New Constructs. None of the contents, nor any copy of it, may be altered in any way, copied, or distributed or transmitted to any other party without the prior express written consent of New Constructs. All trademarks, service marks and logos used in this report are trademarks or service marks or registered trademarks or service marks of New Constructs. Copyright New Constructs, LLC 2003 through the present date. All rights reserved.