

# ETF & Mutual Fund Rankings: Large Cap Value Style

The Large Cap Value style ranks first out of the twelve fund styles as detailed in our <u>4Q18 Style Ratings for ETFs</u> and <u>Mutual Funds</u> report. <u>Last quarter</u>, the Large Cap Value style ranked first as well. It gets our Very Attractive rating, which is based on an aggregation of ratings of 67 ETFs and 893 mutual funds in the Large Cap Value style as of October 24, 2018. See a recap of our <u>3Q18 Style Ratings here</u>.

Figures 1 and 2 show the five best and worst rated ETFs and mutual funds in the style. Not all Large Cap Value style ETFs and mutual funds are created the same. The number of holdings varies widely (from 16 to 1085). This variation creates drastically different investment implications and, therefore, ratings.

Get the best fundamental research

Investors seeking exposure to the Large Cap Value style should buy one of the Attractive-or-better rated ETFs or mutual funds from Figures 1 and 2.

Our <u>Robo-Analyst technology</u><sup>1</sup> empowers our unique <u>ETF and mutual fund rating methodology</u>, which leverages our rigorous analysis of each fund's holdings.<sup>2</sup> We think advisors and investors focused on prudent investment decisions should include analysis of fund holdings in their research process for ETFs and mutual funds.

Figure 1: ETFs with the Best & Worst Ratings - Top 5

	Allocation of ETF Holdings					
Ticker	Attractive- or-better Stocks	Neutral Stocks	Unattractive- or-worse Stocks	Predictive Rating		
Best ETFs						
SCHD	46%	43%	11%	Very Attractive		
FDRR	33%	40%	20%	Very Attractive		
QDF	39%	44%	16%	Very Attractive		
RDVY	46%	44%	10%	Very Attractive		
PWV	48%	30%	22%	Very Attractive		
Worst ETFs						
PEY	29%	40%	31%	Neutral		
VAMO	51%	48%	43%	Neutral		
XSHD	18%	28%	42%	Neutral		
LVHB	17%	37%	46%	Neutral		
RDIV	28%	27%	44%	Neutral		

\* Best ETFs exclude ETFs with TNAs less than \$100 million for inadequate liquidity. Sources: New Constructs, LLC and company filings

Four ETFs (FTVA, VALQ, ESGS, and QDYN) are excluded from Figure 1 because their total net assets (TNA) are below \$100 million and do not meet our liquidity minimums.

<sup>&</sup>lt;sup>1</sup> Harvard Business School features the powerful impact of our research automation technology in the case <u>New Constructs: Disrupting</u> <u>Fundamental Analysis with Robo-Analysts</u>.

<sup>&</sup>lt;sup>2</sup> Ernst & Young's recent white paper "Getting ROIC Right" proves the superiority of our holdings research and analytics.



Figure 2: Mutual Funds with the Best & Worst Ratings – Top	p 5
--	-----

	Allocation	of Mutual F				
Ticker	Attractive- or-better Stocks	Neutral Stocks	Unattractive- or-worse Stocks	Predictive Rating		
Best Mutual Funds						
DCURX	55%	30%	15%	Very Attractive		
LBISX	36%	43%	18%	Very Attractive		
LMBGX	45%	37%	14%	Very Attractive		
DCUIX	55%	30%	15%	Very Attractive		
DCUSX	55%	30%	15%	Very Attractive		
Worst Mutual Funds						
NRIGX	9%	18%	52%	Unattractive		
HCMNX	34%	36%	27%	Very Unattractive		
HCMWX	34%	36%	27%	Very Unattractive		
NRGUX	9%	18%	52%	Very Unattractive		
NRGDX	9%	18%	52%	Very Unattractive		

\* Best mutual funds exclude funds with TNAs less than \$100 million for inadequate liquidity. Sources: New Constructs, LLC and company filings

SDVWX and SDVCX are excluded from Figure 2 because their total net assets (TNA) are below \$100 million and do not meet our liquidity minimums.

SCHD is the top-rated Large Cap Value ETF and DCURX is the top-rated Large Cap Value mutual fund. Both earn a Very Attractive rating.

RDIV is the worst rated Large Cap Value ETF and NRGDX is the worst rated Large Cap Value mutual fund. RDIV earns a Neutral rating and NRGDX earns a Very Unattractive rating.

#### The Danger Within

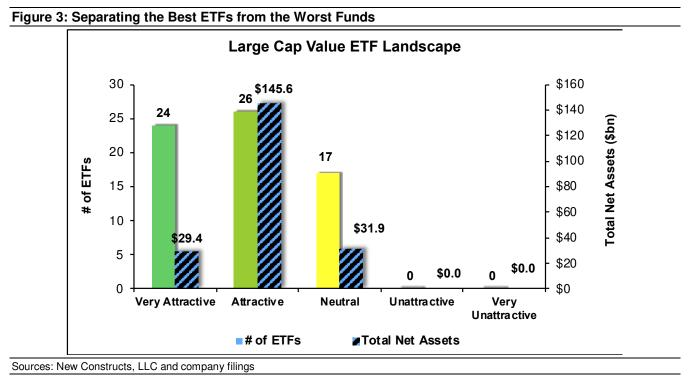
Buying a fund without analyzing its holdings is like buying a stock without analyzing its business and finances. Put another way, research on fund holdings is necessary due diligence because a fund's performance is only as good as its holdings' performance. Don't just take our word for it, <u>see what Barron's says</u> on this matter.

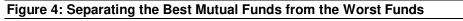
#### PERFORMANCE OF HOLDINGs = PERFORMANCE OF FUND

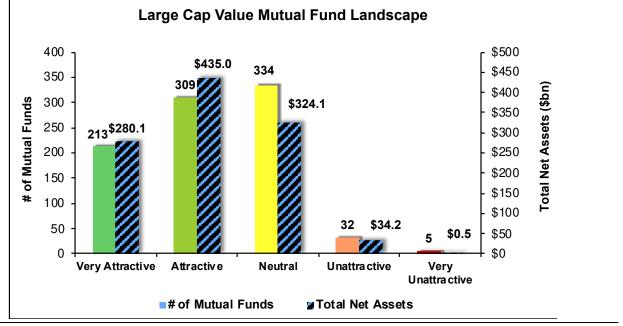
Analyzing each holding within funds is no small task. Our <u>Robo-Analyst technology</u> enables us to perform this diligence with scale and provide the <u>research needed</u> to fulfill the fiduciary duty of care. More of the biggest names in the financial industry (see <u>At BlackRock</u>, <u>Machines Are Rising Over Managers to Pick Stocks</u>) are now embracing technology to leverage machines in the investment research process. Technology may be the only solution to the dual mandate for research: cut costs and fulfill the fiduciary duty of care. Investors, clients, advisors and analysts deserve the latest in technology to get the diligence required to make prudent investment decisions.



Figures 3 and 4 show the rating landscape of all Large Cap Value ETFs and mutual funds.







Sources: New Constructs, LLC and company filings

This article originally published on October 25, 2018.

Disclosure: David Trainer and Kyle Guske II receive no compensation to write about any specific stock, style, or theme.

Follow us on <u>Twitter</u>, <u>Facebook</u>, <u>LinkedIn</u>, and <u>StockTwits</u> for real-time alerts on all our research.



## New Constructs<sup>®</sup> - Research to Fulfill the Fiduciary Duty of Care

Ratings & screeners on 3000 stocks, 450 ETFs and 7000 mutual funds help you make prudent investment decisions.

New Constructs leverages the latest in machine learning to analyze structured and unstructured financial data with unrivaled speed and accuracy. The firm's forensic accounting experts work alongside engineers to develop proprietary NLP libraries and financial models. Our investment ratings are based on the best fundamental data in the business for stocks, ETFs and mutual funds. Clients include many of the top hedge funds, mutual funds and wealth management firms. David Trainer, the firm's CEO, is regularly featured in the media as a thought leader on the fiduciary duty of care, earnings quality, valuation and investment strategy.

#### To fulfill the Duty of Care, research should be:

- 1. **Comprehensive** All relevant publicly-available (e.g. 10-Ks and 10-Qs) information has been diligently reviewed, including footnotes and the management discussion & analysis (MD&A).
- 2. **Un-conflicted** Clients deserve unbiased research.
- 3. **Transparent** Advisors should be able to show how the analysis was performed and the data behind it.
- 4. **Relevant** Empirical evidence must provide <u>tangible, quantifiable correlation</u> to stock, ETF or mutual fund performance.

#### Value Investing 2.0: Diligence Matters: Technology is Key to Value Investing With Scale

Accounting data is only the beginning of fundamental research. It must be translated into economic earnings to truly understand profitability and valuation. This translation requires deep analysis of footnotes and the MD&A, a process that our <u>robo-analyst technology</u> empowers us to perform for thousands of stocks, ETFs and mutual funds.



### DISCLOSURES

New Constructs®, LLC (together with any subsidiaries and/or affiliates, "New Constructs") is an independent organization with no management ties to the companies it covers. None of the members of New Constructs' management team or the management team of any New Constructs' affiliate holds a seat on the Board of Directors of any of the companies New Constructs covers. New Constructs does not perform any investment or merchant banking functions and does not operate a trading desk.

New Constructs' Stock Ownership Policy prevents any of its employees or managers from engaging in Insider Trading and restricts any trading whereby an employee may exploit inside information regarding our stock research. In addition, employees and managers of the company are bound by a code of ethics that restricts them from purchasing or selling a security that they know or should have known was under consideration for inclusion in a New Constructs report nor may they purchase or sell a security for the first 15 days after New Constructs issues a report on that security.

## **DISCLAIMERS**

The information and opinions presented in this report are provided to you for information purposes only and are not to be used or considered as an offer or solicitation of an offer to buy or sell securities or other financial instruments. New Constructs has not taken any steps to ensure that the securities referred to in this report are suitable for any particular investor and nothing in this report constitutes investment, legal, accounting or tax advice. This report includes general information that does not take into account your individual circumstance, financial situation or needs, nor does it represent a personal recommendation to you. The investments or services contained or referred to in this report may not be suitable for you and it is recommended that you consult an independent investment advisor if you are in doubt about any such investments or investment services.

Information and opinions presented in this report have been obtained or derived from sources believed by New Constructs to be reliable, but New Constructs makes no representation as to their accuracy, authority, usefulness, reliability, timeliness or completeness. New Constructs accepts no liability for loss arising from the use of the information presented in this report, and New Constructs makes no warranty as to results that may be obtained from the information presented in this report. Past performance should not be taken as an indication or guarantee of future performance, and no representation or warranty, express or implied, is made regarding future performance. Information and opinions contained in this report reflect a judgment at its original date of publication by New Constructs and are subject to change without notice. New Constructs may have issued, and may in the future issue, other reports that are inconsistent with, and reach different conclusions from, the information presented in this report. Those reports reflect the different assumptions, views and analytical methods of the analysts who prepared them and New Constructs is under no obligation to insure that such other reports are brought to the attention of any recipient of this report.

New Constructs' reports are intended for distribution to its professional and institutional investor customers. Recipients who are not professionals or institutional investor customers of New Constructs should seek the advice of their independent financial advisor prior to making any investment decision or for any necessary explanation of its contents.

This report is not directed to, or intended for distribution to or use by, any person or entity who is a citizen or resident of or located in any locality, state, country or jurisdiction where such distribution, publication, availability or use would be contrary to law or regulation or which would be subject New Constructs to any registration or licensing requirement within such jurisdiction.

This report may provide the addresses of websites. Except to the extent to which the report refers to New Constructs own website material, New Constructs has not reviewed the linked site and takes no responsibility for the content therein. Such address or hyperlink (including addresses or hyperlinks to New Constructs own website material) is provided solely for your convenience and the information and content of the linked site do not in any way form part of this report. Accessing such websites or following such hyperlink through this report shall be at your own risk.

All material in this report is the property of, and under copyright, of New Constructs. None of the contents, nor any copy of it, may be altered in any way, copied, or distributed or transmitted to any other party without the prior express written consent of New Constructs. All trademarks, service marks and logos used in this report are trademarks or service marks or registered trademarks or service marks of New Constructs. LLC 2003 through the present date. All rights reserved.