### STOCK PICKS AND PANS

5/22/19

# A Hidden Turnaround Story in the Infrastructure Sector

Investors often forget about due diligence and lose sight of underlying fundamentals when macroeconomic headlines drive the conversation about a sector or stock.

This small-cap infrastructure company has dramatically improved its profitability over the past three years. However, ongoing policy uncertainty from Washington D.C. – where every other week is "<u>infrastructure week</u>" – has left the stock significantly undervalued. Primoris Services Corporation (PRIM: \$20/share) is this week's <u>Long Idea</u>.

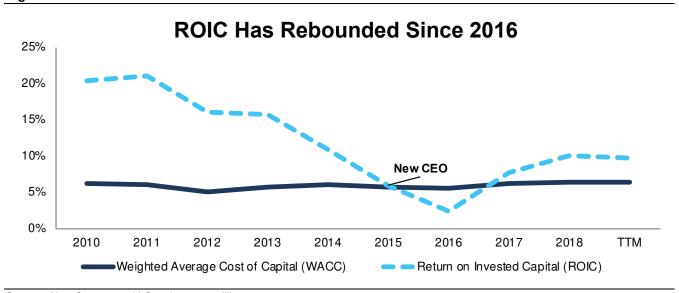
#### **Disciplined Capital Allocation Drives Turnaround**

PRIM was founded in 1960 and went public through a reverse merger in 2008. One of the company's primary reasons for going public was the desire to use its stock as acquisition currency. From 2008-2014, the company completed a significant number of acquisitions that increased its <u>invested capital</u> from \$48 million to \$691 million, which equates to a compounded annual growth rate of 56%.

These acquisitions led to a significant decline in return on invested capital (ROIC), from 83% in 2008 to 11% in 2014. Plummeting oil and gas prices, which led to decreased demand from many of PRIM's key power and pipeline customers, led ROIC to fall even further to 2% – below the company's weighted average cost of capital (WACC) – by 2016.

However, as Figure 1 shows, ROIC has rebounded back to 10% over the past two years. This rebound began shortly after the appointment of CEO David King in 2015.

Figure 1: PRIM's ROIC and WACC Since 2010



Sources: New Constructs, LLC and company filings

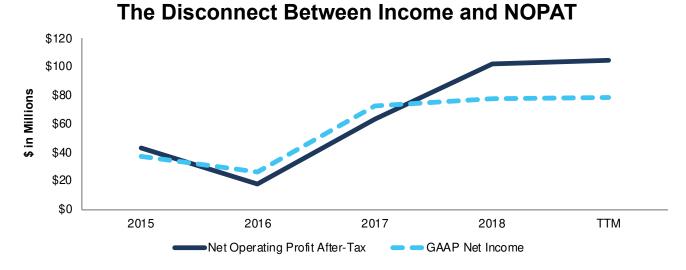
Since King took over as CEO, PRIM has been much more disciplined on the capital allocation front. Invested capital increased by just 5-8% annually in 2015, 2016, and 2017. PRIM did spend \$111 million (10% of invested capital) in 2018 to acquire Willbros, but, unlike previous acquisitions, this deal improved both ROIC and economic earnings.

#### **GAAP Earnings Hide Growth**

While PRIM has significantly improved its ROIC since 2016, reported earnings don't fully capture the company's turnaround. As Figure 2 shows, GAAP net income only increased by 7% in 2018 while net operating profit after tax (NOPAT) grew by 61%.



Figure 2: PRIM's NOPAT and GAAP Net Income Since 2015



Sources: New Constructs, LLC and company filings

The majority of this disconnect stems from \$13 million (1% of revenue) in merger-related costs that artificially decreased PRIM's core profitability. PRIM also recognized a \$1 million non-recurring charge due to tax reform in 2018.

The merger-related costs are disclosed directly on the income statement, so it's easy for investors to adjust for this non-recurring expense. However, the company's low analyst coverage – just 3 sell-side analysts follow the stock – and the fact that it doesn't report adjusted non-GAAP metrics make it less likely that investors will make this easy adjustment.

#### Cyclical Fears Ignore Changes to the Business

In addition to improving its ROIC, PRIM has taken steps in recent years to reduce the cyclicality in its business. These efforts should result in a company that may not hit the same highs of profitability that it saw in 2008-2013, but it also won't be as exposed to volatility in commodity prices.

PRIM has focused on two key initiatives to reduce the cyclicality of its business:

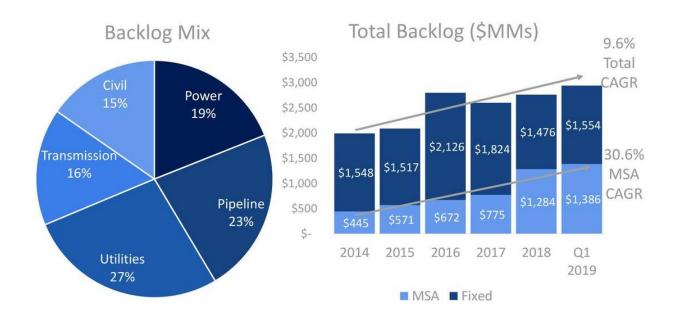
- **Expanding into New Business Lines:** The Willbros acquisition, in addition to boosting ROIC, gave PRIM exposure to the electric transmission business (i.e. power grids and cable lines). This segment provides another relatively consistent, high margin business to smooth out the volatility from the riskier power and pipeline segments.
- Focusing on Master Services Agreements: Management has placed a major emphasis on shifting
  more of the company's revenue towards work performed under Master Services Agreements (MSA's)
  rather than fixed contract work. MSA's create long-term, ongoing, recurring revenue relationships with
  customers, while fixed contracts only cover a single project. MSA's have gone from 22% of PRIM's
  contracted backlog in 2014 to 47% at the end of Q1 2019. This shift towards MSA's should make future
  revenues more stable.

Figure 3, from the company's Q1 2019 investor presentation, illustrates the success of both of these initiatives. It shows a relatively even distribution between the company's five segments and a steady increase in total backlog, with MSA backlog driving the majority of the growth.



### Figure 3: PRIM's Backlog Mix and Growth Since 2014

# Backlog Summary at 03/31/19





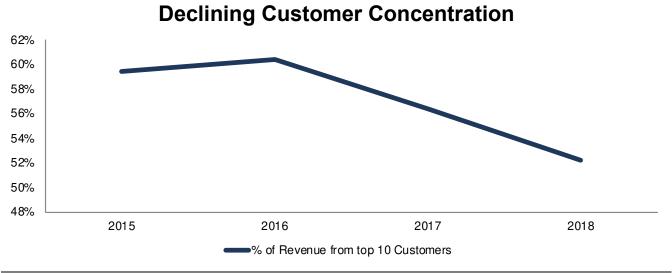
Sources: PRIM Q1 Investor Presentation

### **Lower Customer Concentration Reduces Risk**

PRIM's moves to diversify its business segments have also helped diversify its customer base. Figure 4 shows that the share of the company's revenue from its top 10 customers declined from 60% in 2016 to 52% in 2018.



Figure 4: Percent of Revenue From 10 Largest Customers Since 2015



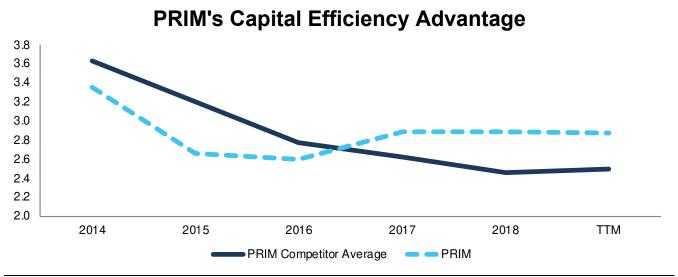
Sources: New Constructs, LLC and company filings

Declining customer concentration reduces the impact that the loss of any one customer would have on PRIM. It also gives the company more leverage in negotiations with customers due to the fact that it's easier for PRIM to walk away from a large contract if it doesn't meet the company's margin goals.

#### **Superior Capital Efficiency Drives Competitive Advantage**

As PRIM has increased its focus on intelligent capital allocation since 2015, the company has gone from lagging its peer group in terms of capital efficiency to becoming one of the leaders. Figure 5 compares PRIM to the eight publicly traded engineering and construction firms it lists as peers in its <u>proxy statement</u> on the basis of <u>average invested capital turns</u> (annual revenue/average invested capital).

Figure 5: Average Invested Capital Turns Since 2014: PRIM vs. Peers



Sources: New Constructs, LLC and company filings

Investors that do not analyze balance sheets will miss PRIM's superior capital turns. The company's NOPAT margin of 3.5% is exactly in-line with its peer group, but its superior balance sheet efficiency represents a real, underrated competitive advantage.



#### **Superior Safety Record Shows Operational Efficiency**

PRIM's disciplined approach to capital allocation has also allowed the company to place a higher focus on operational efficiency. This focus can be seen in the steady improvement in the company's safety record. PRIM highlighted a record low total recordable incident rate (recorded safety incidents for every 200,000 man hours worked) of 0.51 as one of its major achievements in its 2018 annual report. Figure 6, from the annual report, shows that PRIM's safety record is dramatically better than the industry as a whole and continues to improve.

Figure 6: PRIM Safety Record Since 2014



Sources: PRIM 2018 Annual Report

PRIM's superior safety record gives it a number of tangible advantages over peers, including:

- Reduced risk of OSHA inspections
- Potential for lower insurance premiums
- Selling point to potential customers when bidding on projects
- Easier to attract employees who know their safety will be protected on the job (especially important right now in a tight labor market)

#### **Valuation Implies Permanent Profit Decline**

Despite PRIM's growing business and competitive advantages, the stock looks cheap, even according to traditional valuation metrics. PRIM has a P/E of 13, which is below the Industrials sector average of 20. Investors don't appear to recognize the ways in which this business is now more profitable and consistent than in past years.

At its current price of \$20/share, PRIM has a price to economic book value (<u>PEBV</u>) ratio of 0.9, which means the market expects PRIM's NOPAT to permanently decline by 10%. This expectation seems pessimistic for a company that has grown NOPAT by 10% compounded annually since 2008. Our <u>reverse discounted cash flow</u> (<u>DCF</u>) model shows just how high shares could rise assuming conservative profit growth.

If PRIM can maintain 2018 NOPAT margins of 3.5% and grow NOPAT by just 5% compounded annually over the next decade (half its historical growth rate), the stock is worth \$32/share today – a 57% upside. See the math behind this dynamic DCF scenario.



#### Sustainable Competitive Advantages That Will Drive Shareholder Value Creation

Here's a summary why we think the moat around Primoris Services Corporation's business will enable the company to generate higher profits than the current valuation of the stock implies. This list of competitive advantages helps PRIM offer better products/services at a lower price and prevents competition from taking market share.

- Increasing share of revenues coming from long-term MSA contracts
- Superior capital efficiency compared to peers
- Excellent safety record that is significantly better than the overall industry

#### What Noise Traders Miss with PRIM

These days, fewer investors focus on finding quality capital allocators with shareholder friendly corporate governance. Instead, due to the <u>proliferation of noise traders</u>, the focus tends toward technical trading tends while high-quality fundamental research is overlooked. Here's a quick summary for noise traders when analyzing PRIM:

- Balance sheet efficiency advantage vs peers (better capital turns)
- Recurring profits (NOPAT) are greater, and rising faster, than reported profits
- Overall industry trends obscure the company-specific changes that make PRIM less exposed to cyclical declines
- Valuation implies permanent profit decline and gives PRIM significant upside

#### Policy Resolution (Either Way) Could Boost Shares

Markets hate uncertainty, and uncertainty has dominated the infrastructure conversation ever since the 2016 election. PRIM rose 50% in the year after Trump's election on the hopes of a big infrastructure deal, but the stock has since fallen over 25% as every single infrastructure discussion has fizzled out.

As long as this policy uncertainty persists, PRIM and other infrastructure stocks will be caught in this cycle of hope and disappointment. The best hope for investors is that the debate eventually resolves one way or another, and the market starts to focus to fundamentals again.

Obviously, a deal that increased spending on infrastructure would be the best result for PRIM, but even if the debate eventually resolves with no increased spending, any resolution should be a positive in the long-term. The news might send shares lower initially, but the end of the policy uncertainty should lead to a greater focus on fundamentals and allow investors to recognize the substantial improvements in this business since 2015.

#### Corporate Governance Could be Improved

PRIM provides annual bonuses for executives based on the board's subjective analysis of overall performance, as well as EPS and backlog targets for the CEO.

It's unclear what factors the board considers with its discretionary bonuses and whether it factors in capital allocation. The company's recent improvement in ROIC does suggest that this may be a point of emphasis now, but without more disclosure we can't know for sure.

Regardless, we'd prefer that PRIM explicitly tie a portion of executive compensation to ROIC. This would help ensure that the company maintains a disciplined approach to capital allocation, and it should be greeted positively by investors, who <u>overwhelmingly support</u> linking management pay to ROIC.

#### Dividend Provides Slight Yield, but Focus Is on Paying Down Debt

PRIM currently pays a quarterly dividend of \$0.06/share, which gives it an annualized dividend yield of 1.2%. The company did not raise its dividend in 2018 and does not plan to this year either as it focuses on paying down the debt it incurred from the Willbros acquisition.

PRIM repurchased \$20 million (2% of market cap) worth of shares in 2018, using up the entirety of its buyback authorization. The company does not currently have the authorization to repurchase any more shares as it dedicates cash flow towards reducing its debt burden.



#### **Insider Trading and Short Interest Trends are Mixed**

Insider activity has been significant and mixed over the past 12 months, with 4.6 million shares purchased and 6.1 million shares sold for a net effect of 1.5 million shares sold. These sales represent 3% of shares outstanding.

There are currently 613 thousand shares sold short, which equates to 1% of shares outstanding and 3.7 days to cover. Short interest has decreased 39% from its high of 1 million in September 2018 and continued profit growth could push the remaining shorts out and send shares higher.

### Critical Details Found in Financial Filings by Our Robo-Analyst Technology

As investors <u>focus more</u> on fundamental research, research automation technology is needed to analyze all the critical financial <u>details in financial filings</u>. Below are specifics on the adjustments we make based on Robo-Analyst<sup>1</sup> findings in Primoris Services Corporation's 2018 10-K:

Income Statement: we made \$75 million of adjustments, with a net effect of removing \$25 million in non-operating expense (1% of revenue). We removed \$25 million in non-operating income and \$50 million in non-operating expenses. You can see all the adjustments made to PRIM's income statement here.

Balance Sheet: we made \$375 million of adjustments to calculate invested capital with a net increase of \$45 million. The most notable adjustment was \$136 million in <a href="https://off-balance.sheet.operating.leases">off-balance.sheet.operating.leases</a>. This adjustment represented 14% of reported net assets. You can see all the adjustments made to PRIM's balance sheet <a href="https://off.net/healance.sheet.operating.leases">here</a>.

Valuation: we made \$520 million of adjustments with a net effect of decreasing shareholder value by \$520 million. You can see all the adjustments made to PRIM's valuation <a href="https://example.com/here">here</a>.

#### Attractive Funds That Hold PRIM

There are no funds that receive our Attractive-or-better rating and allocate significantly to Primoris Services Corporation.

This article originally published on May 22, 2019.

Disclosure: David Trainer, Kyle Guske II, and Sam McBride receive no compensation to write about any specific stock, style, or theme.

Follow us on Twitter, Facebook, LinkedIn, and StockTwits for real-time alerts on all our research.

<sup>-</sup>

<sup>&</sup>lt;sup>1</sup> Harvard Business School features the powerful impact of our research automation technology in the case <u>New Constructs: Disrupting Fundamental Analysis with Robo-Analysts</u>.



# New Constructs® - Research to Fulfill the Fiduciary Duty of Care

Ratings & screeners on 3000 stocks, 450 ETFs and 7000 mutual funds help you make prudent investment decisions.

New Constructs leverages the latest in machine learning to analyze structured and unstructured financial data with unrivaled speed and accuracy. The firm's forensic accounting experts work alongside engineers to develop proprietary NLP libraries and financial models. Our investment ratings are based on the best fundamental data in the business for stocks, ETFs and mutual funds. Clients include many of the top hedge funds, mutual funds and wealth management firms. David Trainer, the firm's CEO, is regularly featured in the media as a thought leader on the fiduciary duty of care, earnings quality, valuation and investment strategy.

### To fulfill the Duty of Care, research should be:

- 1. **Comprehensive** All relevant publicly-available (e.g. 10-Ks and 10-Qs) information has been diligently reviewed, including footnotes and the management discussion & analysis (MD&A).
- 2. **Un-conflicted** Clients deserve unbiased research.
- 3. **Transparent** Advisors should be able to show how the analysis was performed and the data behind it.
- 4. **Relevant** Empirical evidence must provide <u>tangible</u>, <u>quantifiable correlation</u> to stock, ETF or mutual fund performance.

### Value Investing 2.0: Diligence Matters: Technology is Key to Value Investing With Scale

Accounting data is only the beginning of fundamental research. It must be translated into economic earnings to truly understand profitability and valuation. This translation requires deep analysis of footnotes and the MD&A, a process that our <u>robo-analyst technology</u> empowers us to perform for thousands of stocks, ETFs and mutual funds.



### **DISCLOSURES**

New Constructs®, LLC (together with any subsidiaries and/or affiliates, "New Constructs") is an independent organization with no management ties to the companies it covers. None of the members of New Constructs' management team or the management team of any New Constructs' affiliate holds a seat on the Board of Directors of any of the companies New Constructs covers. New Constructs does not perform any investment or merchant banking functions and does not operate a trading desk.

New Constructs' Stock Ownership Policy prevents any of its employees or managers from engaging in Insider Trading and restricts any trading whereby an employee may exploit inside information regarding our stock research. In addition, employees and managers of the company are bound by a code of ethics that restricts them from purchasing or selling a security that they know or should have known was under consideration for inclusion in a New Constructs report nor may they purchase or sell a security for the first 15 days after New Constructs issues a report on that security.

### **DISCLAIMERS**

The information and opinions presented in this report are provided to you for information purposes only and are not to be used or considered as an offer or solicitation of an offer to buy or sell securities or other financial instruments. New Constructs has not taken any steps to ensure that the securities referred to in this report are suitable for any particular investor and nothing in this report constitutes investment, legal, accounting or tax advice. This report includes general information that does not take into account your individual circumstance, financial situation or needs, nor does it represent a personal recommendation to you. The investments or services contained or referred to in this report may not be suitable for you and it is recommended that you consult an independent investment advisor if you are in doubt about any such investments or investment services.

Information and opinions presented in this report have been obtained or derived from sources believed by New Constructs to be reliable, but New Constructs makes no representation as to their accuracy, authority, usefulness, reliability, timeliness or completeness. New Constructs accepts no liability for loss arising from the use of the information presented in this report, and New Constructs makes no warranty as to results that may be obtained from the information presented in this report. Past performance should not be taken as an indication or guarantee of future performance, and no representation or warranty, express or implied, is made regarding future performance. Information and opinions contained in this report reflect a judgment at its original date of publication by New Constructs and are subject to change without notice. New Constructs may have issued, and may in the future issue, other reports that are inconsistent with, and reach different conclusions from, the information presented in this report. Those reports reflect the different assumptions, views and analytical methods of the analysts who prepared them and New Constructs is under no obligation to insure that such other reports are brought to the attention of any recipient of this report. New Constructs' reports are intended for distribution to its professional and institutional investor customers. Recipients who are not professionals or institutional investor customers of New Constructs should seek the advice of their independent financial advisor prior to making any investment decision or for any necessary explanation of its contents.

This report is not directed to, or intended for distribution to or use by, any person or entity who is a citizen or resident of or located in any locality, state, country or jurisdiction where such distribution, publication, availability or use would be contrary to law or regulation or which would be subject New Constructs to any registration or licensing requirement within such jurisdiction.

This report may provide the addresses of websites. Except to the extent to which the report refers to New Constructs own website material, New Constructs has not reviewed the linked site and takes no responsibility for the content therein. Such address or hyperlink (including addresses or hyperlinks to New Constructs own website material) is provided solely for your convenience and the information and content of the linked site do not in any way form part of this report. Accessing such websites or following such hyperlink through this report shall be at your own risk.

All material in this report is the property of, and under copyright, of New Constructs. None of the contents, nor any copy of it, may be altered in any way, copied, or distributed or transmitted to any other party without the prior express written consent of New Constructs. All trademarks, service marks and logos used in this report are trademarks or service marks or registered trademarks or service marks of New Constructs. Copyright New Constructs, LLC 2003 through the present date. All rights reserved.