STOCK PICKS AND PANS

3/15/21

Featured Stock in March's Exec Comp & ROIC Model Portfolio

Nine new stocks make March's Exec Comp Aligned with ROIC Model Portfolio, available to members as of March 12, 2021.

Recap from February's Picks

Our Exec Comp Aligned with ROIC Model Portfolio (+1.8%) outperformed the S&P 500 (-0.8%) from February 12, 2021 through March 10, 2021. The best performing stock in the portfolio was up 14%. Overall, nine out of the 15 Exec Comp Aligned with ROIC Stocks outperformed the S&P from February 12, 2021 through March 10, 2021.

Learn more about the best fundamental research

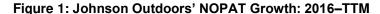
More reliable & <u>proprietary</u> fundamental data, proven in <u>The Journal of Financial Economics</u>, drives our research. Our proprietary <u>Robo-Analyst technology</u>¹ scales our forensic accounting expertise (<u>featured in Barron's</u>) across thousands of stocks² to produce an unrivaled database of fundamental data.

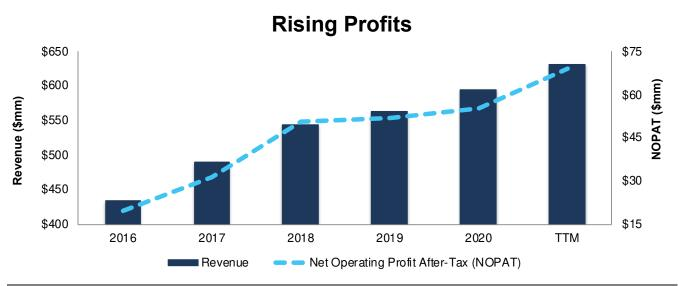
This Model Portfolio only includes stocks that earn an <u>Attractive or Very Attractive</u> rating and align executive compensation with improving ROIC. We think this combination provides a uniquely well-screened list of long ideas because return on invested capital (<u>ROIC</u>) is the <u>primary driver of shareholder value creation</u>.

New Stock Feature for March: Johnson Outdoors Inc. (JOUT: \$149/share)

Johnson Outdoors (JOUT) is the featured stock in March's Exec Comp Aligned with ROIC Model Portfolio.

Johnson Outdoors has grown revenue by 8% compounded annually and net operating profit after tax (<u>NOPAT</u>) by 29% compounded annually since fiscal 2016, per Figure 1. NOPAT margin increased from 5% in fiscal 2016 to 11% over the trailing twelve-month period (TTM).





Sources: New Constructs, LLC and company filings

¹ Harvard Business School features our research automation technology in the case <u>Disrupting Fundamental Analysis with Robo-Analysts</u>.

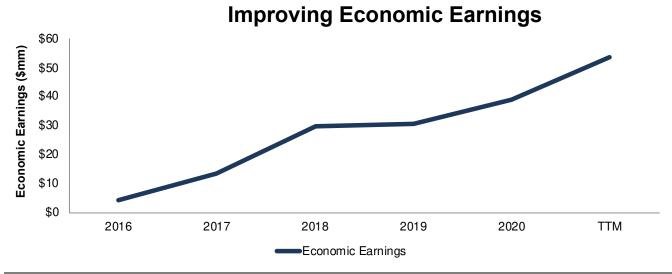
² See how our models overcome flaws in Bloomberg and Capital IQ's (SPGI) analytics in the <u>detailed appendix of this paper</u>.

Performance-Based Pay Properly Incentivizes Executives

Johnson Outdoors' executive compensation plan aligns executives' interests with shareholder's interests by tying compensation to return on invested capital (ROIC). Apart from base salaries and annual cash incentives, Johnson Outdoors' executives receive long-term compensation in the form of performance-based restricted stock units which can be reduced if the business does not meet a minimum average ROIC target.

Johnson Outdoors' inclusion of ROIC as an executive compensation metric has helped drive shareholder value creation and <u>economic earnings</u>, per Figure 2. Johnson Outdoors' ROIC has improved from 6% in fiscal 2016 to 19% TTM while its economic earnings grew significantly from \$4 million to \$54 million over the same time.

Figure 2: Johnson Outdoors' Economic Earnings: 2016-TTM



Sources: New Constructs, LLC and company filings

JOUT Is Undervalued

At its current price of \$149/share, JOUT has a price-to-economic book value (<u>PEBV</u>) ratio of 0.8. This ratio means that the market expects Johnson Outdoors' NOPAT to permanently decline by 20%. This expectation seems overly pessimistic for a firm that has grown NOPAT by 22% compounded annually over the past decade.

Even if Johnson Outdoors' NOPAT margin falls to 7% (six-year average, compared to 11% in TTM) and the firm grows revenue by 7% (equal to its five-year CAGR from fiscal 2015-2020) compounded annually over the next 10 years, the stock is worth \$191/share today – a 28% upside. See the math behind this reverse DCF scenario. In this scenario, Johnson Outdoors' NOPAT would grow just 4% compounded annually over the next decade, or well below the NOPAT growth achieved during the prior decade.

Critical Details Found in Financial Filings by Our Robo-Analyst Technology

Fact: we provide <u>more reliable fundamental data</u> and earnings models – unrivaled in the world. Proof: <u>Core Earnings: New Data & Evidence</u>, forthcoming in The Journal of Financial Economics.

Below are specifics on the adjustments we make based on Robo-Analyst findings in Johnson Outdoors' 10-K and 10-Q:

Income Statement: we made \$6 million of adjustments, with a net effect of removing \$70 thousand in non-operating expenses (<1% of revenue). You can see all the adjustments made to Johnson Outdoors' 2020 income statement here.

Balance Sheet: we made \$358 million of adjustments to calculate 2020 invested capital with a net decrease of \$104 million. One of the largest adjustments was \$183 million (41% of reported net assets) in <u>excess cash</u>. You can see all the adjustments made to Johnson Outdoors' balance sheet <u>here</u>.



Valuation: we made \$206 million of adjustments with a net effect of increasing shareholder value by \$124 million. Apart from total debt, and excess cash noted above, the most notable adjustment to shareholder value was \$3 million in deferred compensation. This adjustment represents <1% of Johnson Outdoors' market cap. See all adjustments to Johnson Outdoors' valuation here.

This article originally published on March 15, 2021.

Disclosure: David Trainer, Kyle Guske II, Alex Sword, and Matt Shuler receive no compensation to write about any specific stock, style, or theme.

Follow us on Twitter, Facebook, LinkedIn, and StockTwits for real-time alerts on all our research.



It's Official: We Offer the Best Fundamental Data in the World

Many firms claim their research is superior, but none of them can prove it with independent studies from highly-respected institutions as we can. Three different papers from both the public and private sectors show:

- 1. Legacy fundamental datasets suffer from significant inaccuracies, omissions and biases.
- 2. Only our "novel database" enables investors to overcome these flaws and apply <u>reliable</u> fundamental data in their research.
- 3. Our proprietary measures of <u>Core Earnings</u> and <u>Earnings Distortion</u> materially improve stock picking and forecasting of profits.

Best Fundamental Data in the World

Forthcoming in <u>The Journal of Financial Economics</u>, a top peer-reviewed journal, <u>Core Earnings: New Data & Evidence</u> proves our Robo-Analyst technology overcomes material shortcomings in legacy firms' data collection processes to provide superior <u>fundamental data</u>, <u>earnings</u> models, and <u>research</u>. More <u>details</u>.

Key quotes from the paper:

- "[New Constructs'] *Total Adjustments* differs significantly from the items identified and excluded from Compustat's adjusted earnings measures. For example... 50% to 70% of the variation in *Total Adjustments* is not explained by *S&P Global's (SPGI) Adjustments* individually." pp. 14, 1st para.
- "A final source of differences [between New Constructs' and S&P Global's data] is due to data collection oversights...we identified cases where Compustat did not collect information relating to firms' income that is useful in assessing core earnings." pp. 16, 2nd para.

Superior Models

A top accounting firm features the superiority of our ROIC, NOPAT and Invested Capital research to Capital IQ & Bloomberg's in Getting ROIC Right. See the Appendix for direct comparison details.

Key quotes from the paper:

- "...an accurate calculation of ROIC requires more diligence than often occurs in some of the common, off-the-shelf ROIC calculations. Only by scouring the footnotes and the MD&A [as New Constructs does] can investors get an accurate calculation of ROIC." pp. 8, 5th para.
- "The majority of the difference...comes from New Constructs' machine learning approach, which leverages technology to calculate ROIC by applying accounting adjustments that may be buried deeply in the footnotes across thousands of companies." pp. 4, 2nd para.

Superior Stock Ratings

Robo-Analysts' stock ratings outperform those from human analysts as shown in this <u>paper</u> from Indiana's Kelley School of Business. Bloomberg features the paper <u>here</u>.

Key quotes from the paper:

- "the portfolios formed following the buy recommendations of Robo-Analysts earn abnormal returns that are statistically and economically significant." pp. 6, 3rd para.
- "Our results ultimately suggest that Robo-Analysts are a valuable, alternative information intermediary to traditional sell-side analysts." pp. 20, 3rd para.

Our mission is to provide the best fundamental analysis of public and private businesses in the world and make it affordable for all investors, not just Wall Street insiders.

We believe every investor deserves to know the whole truth about the profitability and valuation of any company they consider for investment. More details on our cutting-edge technology and how we use it are here.



DISCLOSURES

New Constructs®, LLC (together with any subsidiaries and/or affiliates, "New Constructs") is an independent organization with no management ties to the companies it covers. None of the members of New Constructs' management team or the management team of any New Constructs' affiliate holds a seat on the Board of Directors of any of the companies New Constructs covers. New Constructs does not perform any investment or merchant banking functions and does not operate a trading desk.

New Constructs' Stock Ownership Policy prevents any of its employees or managers from engaging in Insider Trading and restricts any trading whereby an employee may exploit inside information regarding our stock research. In addition, employees and managers of the company are bound by a code of ethics that restricts them from purchasing or selling a security that they know or should have known was under consideration for inclusion in a New Constructs report nor may they purchase or sell a security for the first two days after New Constructs issues a report on that security.

DISCLAIMERS

The information and opinions presented in this report are provided to you for information purposes only and are not to be used or considered as an offer or solicitation of an offer to buy or sell securities or other financial instruments. New Constructs has not taken any steps to ensure that the securities referred to in this report are suitable for any particular investor and nothing in this report constitutes investment, legal, accounting or tax advice. This report includes general information that does not take into account your individual circumstance, financial situation or needs, nor does it represent a personal recommendation to you. The investments or services contained or referred to in this report may not be suitable for you and it is recommended that you consult an independent investment advisor if you are in doubt about any such investments or investment services.

Information and opinions presented in this report have been obtained or derived from sources believed by New Constructs to be reliable, but New Constructs makes no representation as to their accuracy, authority, usefulness, reliability, timeliness or completeness. New Constructs accepts no liability for loss arising from the use of the information presented in this report, and New Constructs makes no warranty as to results that may be obtained from the information presented in this report. Past performance should not be taken as an indication or guarantee of future performance, and no representation or warranty, express or implied, is made regarding future performance. Information and opinions contained in this report reflect a judgment at its original date of publication by New Constructs and are subject to change without notice. New Constructs may have issued, and may in the future issue, other reports that are inconsistent with, and reach different conclusions from, the information presented in this report. Those reports reflect the different assumptions, views and analytical methods of the analysts who prepared them and New Constructs is under no obligation to insure that such other reports are brought to the attention of any recipient of this report.

New Constructs' reports are intended for distribution to its professional and institutional investor customers. Recipients who are not professionals or institutional investor customers of New Constructs should seek the advice of their independent financial advisor prior to making any investment decision or for any necessary explanation of its contents.

This report is not directed to, or intended for distribution to or use by, any person or entity who is a citizen or resident of or located in any locality, state, country or jurisdiction where such distribution, publication, availability or use would be contrary to law or regulation or which would be subject New Constructs to any registration or licensing requirement within such jurisdiction.

This report may provide the addresses of websites. Except to the extent to which the report refers to New Constructs own website material, New Constructs has not reviewed the linked site and takes no responsibility for the content therein. Such address or hyperlink (including addresses or hyperlinks to New Constructs own website material) is provided solely for your convenience and the information and content of the linked site do not in any way form part of this report. Accessing such websites or following such hyperlink through this report shall be at your own risk.

All material in this report is the property of, and under copyright, of New Constructs. None of the contents, nor any copy of it, may be altered in any way, copied, or distributed or transmitted to any other party without the prior express written consent of New Constructs. All trademarks, service marks and logos used in this report are trademarks or service marks or registered trademarks or service marks of New Constructs. Copyright New Constructs, LLC 2003 through the present date. All rights reserved.