

Tovota

# Rivian: This IPO Won't Deliver

Rivian (RIVN), an electric truck and delivery van manufacturer, is set to IPO soon with an expected valuation of \$80 billion.

Investors may feel pressured to buy Rivian shares given the popularity of the electric vehicle space, but we are skeptical that Rivian's IPO will deliver for investors, and investors shouldn't buy a stock just because it's in a hot sector. Rivian has yet to manufacture a meaningful number of vehicles and competes with well-capitalized electric vehicle upstarts as well as incumbents like General Motors (GM) and BMW, which both have decades of experience and multi-billion dollar plans to expand EV production.

Rivian's \$80 billion valuation is roughly equal to the market cap of General Motors (GM), which has world-class manufacturing capabilities and is investing heavily in its own suite of electric vehicles. It makes no sense for Rivian to have a valuation equal to General Motors.

Rivian's valuation implies that the company will sell 3 million vehicles in 2030, which represents nearly four times the number of Tesla (TSLA) vehicles produced over the past 12 months.

These manufacturing milestones are highly improbable given Rivian's lack of manufacturing infrastructure. Rivian is unlikely to meet the ambitious manufacturing expectations baked into its valuation, which is why investors should avoid this stock.

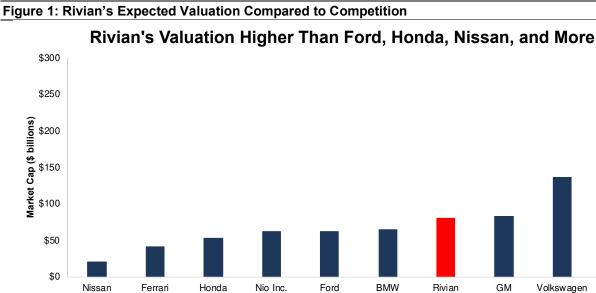
We believe the stock is worth \$13 billion at best – an 84% downside to the expected IPO valuation of \$80 billion.

Below, we'll outline the impracticality of Rivian meeting the expectations baked into the expected IPO valuation.

Learn more about the best fundamental research

#### Expected Valuation Nearly Equals General Motors (GM)

At its expected valuation of \$80 billion, Rivian would be valued on par with General Motors, a manufacturer that produced over 7 million vehicles over the trailing-twelve-months (TTM), and more than Ford (F), BMW, Honda (HMC), Nissan (NSANY), and more. See Figure 1. At \$861 billion, Tesla's (TSLA) market cap is off the chart and is therefore excluded from Figure 1.



Sources: New Constructs, LLC and company filings

Page 1 of 9

Important Disclosure Information is contained on the last page of this report. The recipient of this report is directed to read these disclosures.



#### At Least Tesla Sold Vehicles Prior to IPO

With no revenue from actual vehicle sales, the market needs to understand that Rivian is in its infancy. Unsurprisingly, <u>Core Earnings</u><sup>1</sup> were -\$398 million in 2019 and -\$982 million in 2020 and the company burned -\$2.5 billion in free cash flow (<u>FCF</u>) in 2020. In other words, the company looks more like a startup than one ready for an IPO. When Tesla went public in 2010 at a valuation of ~\$1.7 billion, it was already delivering vehicles, and by the end of 2010, delivered over 1,500 units.

#### Valuation Implies Rivian Will Take Huge Share of the Global EV Market

With no sales to date, Rivian doesn't have an average selling price (ASP) for its vehicles. However, if we optimistically assume the starting price of \$70,000 for its R1S as its ASP, Rivian's expected valuation implies the firm will sell 1.6 million vehicles in 2030, or 6% of the projected global EV passenger vehicle market in 2030.

Meanwhile, Bloomberg <u>reports</u> that Rivian is gearing up for production of upwards of 300,000 units, or just onefifth the production implied by its expected IPO valuation. We think it is unlikely that Rivian will sell such a high volume of vehicles at a \$70,000 ASP. The implied vehicle sales based on lower ASPs, however, look even more impractical for the company.

Per Figure 2, Rivian's expected IPO valuation implies that, in 2030, it will sell the following number of vehicles based on each ASP:

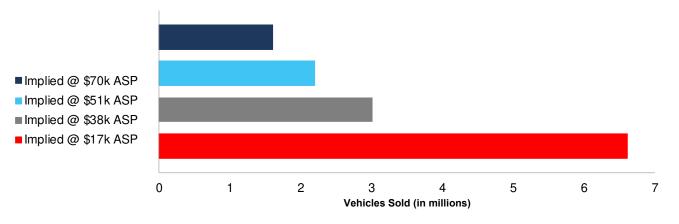
- 2.2 million vehicles ASP of \$51k (equal to Tesla over TTM)
- 3 million vehicles ASP of \$38k (average new car price in the U.S. in 2020)
- 6.6 million vehicles ASP of \$17k (equal to General Motors over the TTM)

Below are the market shares of the <u>base case expected global passenger EV sales in 2030</u> that the above production levels represent:

- 6% for 1.6 million vehicles
- 9% for 2.2 million vehicles
- 12% for 3 million vehicles
- 26% for 6.6 million vehicles

Figure 2: Implied Vehicle Sales in 2030 to Justify Expected Valuation





Sources: New Constructs, LLC and company filings

Buying stock in any company at a price that implies such huge market share gain is ill-advised, in our opinion.

<sup>&</sup>lt;sup>1</sup> Only Core Earnings enable investors to overcome the inaccuracies, omissions and biases in legacy fundamental data and research, as proven in <u>Core Earnings: New Data & Evidence</u>, written by professors at Harvard Business School (HBS) & MIT Sloan and published in <u>The</u> <u>Journal of Financial Economics</u>.



#### Doing the Math: \$80 Billion Valuation Is Beyond Overvalued

We use our <u>reverse discounted cash flow (DCF) model</u> to provide more clear, mathematical evidence that the expected IPO valuation is too high and offers unattractive risk/reward.

In order to justify the expected IPO valuation, or \$80 billion, Rivian must:

- Immediately achieve a 6% NOPAT margin (equal to Tesla's TTM margin) and
- grow revenue to \$113 billion by 2030 (more than 3.5x Tesla's 2020 revenue).

In this <u>scenario</u>, Rivian would generate \$113 billion in revenue in fiscal 2030, which is 81% and 83% of General Motors' (GM) and Ford's (F) TTM revenue. This implied revenue is also used to calculate the implied vehicle sales in Figure 2 above, which are so high they warrant repeating. At an ASP of \$70k, this scenario implies Rivian sells ~1.6 million vehicles in 2030, or 6% of the forecasted EV passenger vehicle market in 2030. For reference, luxury automakers BMW and Mercedes sold 2.3 and 2.2 million vehicles in 2020 respectively.

#### DCF Scenario 2: Growth at 5x Industry Expectations Equals 84% Downside

We review an additional DCF scenario to highlight the downside risk even if Rivian's revenue grows five times the expected industry growth rate.

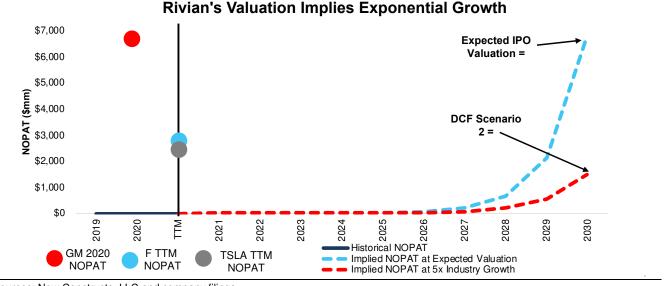
If we assume Rivian:

- immediately achieves a NOPAT margin of 6% and
- grows revenue to \$25 billion by 2030, then

RIVN is worth just \$13 billion today – an 84% downside to the expected IPO valuation. <u>See the math behind this</u> reverse DCF scenario. In this scenario, Rivian would generate \$24.7 billion in revenue in 2030, which is equal to Tesla's 2019 revenue. At an ASP of \$38k, the average new car price in the U.S. in 2020, this scenario implies Rivian sells 650 thousand vehicles in 2030, which is 110% of the number of Chevrolet Silverado's sold in 2020 and 83% of the F-150s sold in 2020. For reference, this level of production is also 4x the maximum production capacity of the company's Normal Factory.

Based on our reverse DCF model, if the firm cannot achieve at least five times the expected industry growth rate, the downside could be as much as 100%.

# Figure 3: Rivian's IPO Valuation is Unreasonably High



Sources: New Constructs, LLC and company filings

Both of the above scenarios also assume Rivian grows revenue, NOPAT, and FCF without increasing working capital or fixed assets. This assumption is highly unlikely, especially given Rivian will need additional manufacturing plants to reach the production levels implied by its valuation, but allows us to create best-case scenarios that demonstrate the level of expectations embedded in the current valuation.



#### Roadblocks to Justifying Rivian's High Valuation

Below, we present a few of the many challenges Rivian faces as it attempts to meet the expectations implied by its expected IPO valuation.

#### Incumbents Are Coming for the EV Crown

Incumbent automakers are highly profitable and generate billions in free cash flow by leveraging scale and manufacturing expertise. The advantages that incumbents have accumulated in the traditional auto market make their transition to the EV market easier than new entrants like Rivian and Tesla.

We know from Tesla's early days (filled with setbacks and delays) that it takes years to develop scale and manufacturing capabilities to routinely deliver a large number of quality vehicles on time. Rivian, despite investments from Ford that could help alleviate some early growing pains, has <u>already delayed delivery</u> of its flagship vehicles. Any further delays could make some of the company's pre-ordering customers, which total 48,390 for its passenger vehicles, look elsewhere. For comparison, Ford announced in September 2021 that it had over 150,000 reservations for its F-150 Lightning.

In actual manufacturing, and not pre-orders, Ford, Volkswagen, General Motors, and on a smaller level Tesla, have already developed the necessary infrastructure to deliver vehicles at scale. Now, these incumbents are plowing headfirst with ample capital into the EV market, which diminishes Rivian's ability to take market share. For example:

- Ford (F), which already introduced its Mustang Mach-E and F-150 Lightning, is increasing EV investments to <u>\$30 billion</u> through 2025, and <u>recently announced</u> multi-billion dollar battery and EV plants in Tennessee and Kentucky. As recently as May 2021, Ford projects that 40% of its sales, or 2.2 million units based on 2019 (pre-pandemic) sales, will be fully electric by 2030. This level of production would account for 9% of the International Energy Agency's (IEA) <u>base forecast</u> for EV sales in 2030.
- Volkswagen, Europe's largest automaker, plans to invest almost \$180 billion into EVs through 2025 and projects that <u>50% of its global sales</u> will be fully electric by 2030, which would equate to 5.5 million vehicles based on 2019 sales. This number of vehicles would account for 21% of IEA's base forecast for EV sales in 2030.
- General Motors plans to increase its investment into EVs to <u>\$35 billion</u> through 2025 and plans to unveil an electric version of its Chevy Silverado in January 2022. General Motors is targeting EV sales of "more than 1 million" by 2025 which would give the firm an 8% share of the EV market based on IEA's base case for 2025.
- Tesla, the current world leader in EV sales, delivered over 800 thousand vehicles through the first three quarters of 2021 and is <u>expected</u> to deliver 1.3 million units in 2022. Despite delays, the company plans to introduce its Cybertruck and is in the process of building additional manufacturing plants.
- Stellantis, parent company of Dodge, Jeep, and Ram, recently announced a partnership with LG to
  procure battery cells in North America and has noted its goals include having a zero-emission vehicle in
  every SUV segment by 2025.

Ford, Volkswagen, and General Motors alone are planning to spend at least \$243 billion through 2025 and produce nearly 9 million EVs by 2030. These numbers don't include what other incumbents (Volvo, Honda, Jaguar Land Rover, Porsche, Mercedes, BMW, and more), and other new entrants (NIO, Lucid Motors, Lordstown Motors, and more) will contribute.

Given that Rivian has not delivered a single vehicle to date, it is clearly chasing the competition at this point, and the competition has billions of dollars to spend to win the race.

#### Incumbents Have Big Plans for SUVs and Trucks

The incumbent manufacturers aren't just throwing money at general EV goals or targets either. In fact, they've laid out clear plans to provide some of the most popular internal combustion vehicles in an EV format. Below are just some of the expected vehicles coming to the SUV/truck EV market:

- GM Hummer 2021
- Bollinger B2 2021/2022
- Ford Lightning 2022
- Chevy Silverado EV 2023



- GMC Sierra EV 2023
- Tesla Cybertruck 2022/2023
- Canoo Pickup 2023
- Ram 1500 Electric 2024

#### And Vans are Increasingly Competitive Too

Competition will be fierce in the EV delivery van market as well, as manufacturers providing last mile delivery trucks and vans look to maintain existing business with new EV platforms. Below are just some of the many delivery vans in production or scheduled for production.

- Fiat e-Ducato already on sale in Europe
- Nissan E NV200 already on sale in Europe
- Ford E Transit 2022
- BrightDrop EV600 new GM brand for EV vans 2022
- Workhorse C1000 2022
- Mercedes E Sprinter -already on sale in Europe late 2023/early 2024 to US

#### Partnerships Look Overhyped

Many investors may get excited about Rivian's partnerships with well-known firms like Amazon (AMZN) and Ford. However, when we dig into the details of these partnerships, they're filled with hype and not much else.

**Amazon:** In 2019 Rivian announced a partnership with Amazon Logistics Inc., (referred to in the S-1 as "Logistics") a subsidiary of Amazon which is responsible for last mile delivery of Amazon's retail operations. While it is reported that Amazon has ordered 100 thousand electric delivery vehicles (EDVs) from Rivian, under the terms of the agreement Amazon is under no obligation to actually purchase any vehicles. From the S-1:

"While the EDV Agreement provides that we will be reimbursed for certain development costs, it does not include any minimum purchase requirements or otherwise restrict Logistics from developing vehicles or collaborating with, or purchasing similar vehicles from, third parties."

Additionally, Amazon Logistics has exclusive rights to purchase EDVs from Rivian for four years after the date of first vehicle delivery and a right of first refusal for an additional two years.

In other words, Rivian cannot sell EDVs to any other company for four years after delivering its first vehicle to Amazon, whether or not Amazon decides to purchase any EDVs at all. The exclusivity clause of this agreement may significantly hamper Rivian's ability to capture market share and allow more competitors to enter the EDV market uncontested.

**Ford:** Rivian also made headlines due to the investments from Ford, which now total nearly \$800 million in Class B and D preferred stock. In 2019, Rivian entered into a purchase agreement with a Ford subsidiary, Troy Design and Manufacturing Co (referred to as TDM), for the supply of prototype and pre-production vehicles. Now that Rivian's factory is up and running, it expects to discontinue purchases for this service from TDM.

However, Rivian is still required to purchase certain key components for its R1 vehicle program exclusively from TDM for the life of the R1 vehicle program. Details on the rest of the partnership are unclear. Ford already cancelled plans to build a Lincoln EV based on Rivian's platform in <u>2020</u>, stating that "it would be better to focus our development efforts on Lincoln's own fully electric vehicle." More recently, Ford executives left Rivian's board of directors and Ford noted in a <u>statement</u> that "Rivian is a strategic investment and we're still exploring ways for potential collaboration with them. We don't have anything to announce today."

While these partnerships were touted as legitimizing Rivian's business, in reality they look more like arms-length equity investments by Amazon and Ford. In many respects, these partnerships hinder Rivian's growth and cost model more than they help the firm.

#### Limited Addressable Market: Unable to Sell Cars in 28 States

As of September 30, 2021, Rivian is only allowed to sell its cars in 22 states and the District of Columbia, or less than half of the United States. In the other 28 states, which include the likes of New York, Texas, and New Jersey, Rivian is restricted from obtaining a dealer license to sell within the state. While Rivian has shown that it



can convince states, like Colorado, to allow them to apply for a dealer's license, it will be a long and expensive process to lobby each state individually.

#### And Getting Service Could be Troublesome

When it comes to fixing/repairing traditional vehicles, there are any number of options, from DIY, dealers, or auto shops. However, EVs require different repairs and getting service for a Rivian vehicle looks increasingly difficult.

Eight states outright prohibit Rivian from owning or operating a service center providing warranty service. While Rivian does have a plan to address these eight states, the solution is certainly not ideal for customers. Rivian has mobile service units which can be sent from neighboring states to reach customers in prohibited areas, and the company will offer towing services for broken cars to a state with a service location.

However, as of today, Rivian has only six service centers in four states and only 11 mobile service vehicles. For reference, Tesla has nearly 600 store and service locations and a mobile service fleet of nearly 1,100. GM, Ford, and Stellantis have a combined 9,600 dealerships throughout the United States.

Rivian will need to spend significant capital, i.e. burn more cash, to build out a meaningful service network, or else it could see its service centers overfilled with a backlog of repairs, as we've already <u>seen with Tesla</u>, which could damage demand.

#### Stupid Money Risk Looks Low

Given the multi-billion-dollar investments planned by the incumbents, we believe It is highly unlikely that Rivian will be acquired at its lofty expected valuation. Without ever delivering a vehicle, Rivian, at its expected IPO valuation, already has a higher market cap than Ford, Volvo, BMW, Honda (HMC) and more, and is on par with General Motors.

Given that each of the competitors have their own manufacturing plants and existing vehicle platforms to leverage and build EVs, an acquisition of Rivian would be an extremely poor use of capital. Any acquirer would essentially be paying a massive premium to purchase the Rivian brand, which is still unproven in the auto market. It would be more cost effective for potential acquirers to compete with Rivian instead of acquiring them.

#### Other Red Flags for Investors

With a lofty valuation that implies likely unrealistic improvement in both revenue, profits, and market share, investors should be aware that Rivian's S-1 also includes these other red flags.

**Insiders Have Total Control**: Rivian will have multiple classes of common stock, with class A shares sold to the public and class B shares reserved for the founder and affiliates. Rivian discloses in its S-1 that the class B holders "will have the ability to control the outcome of matters submitted to our stockholders for approval".

In other words, despite new investors paying a premium to buy the IPO and provide capital to the company, Rivian's insiders and other owners will continue to control the company, and new shareholders will have no control over corporate governance.

**No Non-GAAP Metrics, Yet**: Many unprofitable companies present non-GAAP metrics to appear more profitable than they really are. However, Rivian discloses no non-GAAP metrics in its entire S-1. However, investors need to be aware that should such disclosure practice change, there is always a risk that non-GAAP metrics could be used to manipulate earnings going forward.

**We Don't Know If We Can Trust the Financials:** Investors should take Rivian's reported numbers with a grain of salt because the firm identified a material weakness in its internal control over financial reporting. Specifically, the company identified a deficiency related to "controls to address segregation of duties across financially relevant functions and information technology general controls over tools and applications used in financial reporting." As an emerging growth company, Rivian is not required to have an independent auditor provide an opinion on internal controls, so we're glad the company chose to disclose this information.

However, the firm makes no assurances that the issues have been fixed, nor that it has identified all existing material weaknesses. From the S-1:



"We will not be able to fully remediate these material weaknesses until these steps have been completed and have been operating effectively for a sufficient period of time...accordingly, we cannot assure you that we have identified all, or that we will not in the future have additional, material weaknesses."

Weaknesses in internal controls increase the risk that the firm's financials are fraudulent and/or misleading.

**Emerging Growth Status Limits Transparency**: By electing to operate as an "Emerging Growth Company", Rivian is exempt from certain requirements that are beneficial to shareholders. For instance, and as noted above the SEC does not currently require Rivian to have an independent auditor provide an opinion on internal controls. Additionally, Rivian is not required to provide information on executive compensation structure and can delay adoption of certain accounting procedures, which limit the transparency of its financial statements. Get more details on the risks of investing in emerging growth companies <u>here</u>.

### Critical Details Found in Financial Filings By Our Robo-Analyst Technology

Fact: we provide <u>superior fundamental data</u> and earnings models – unrivaled in the world.

Proof: Core Earnings: New Data and Evidence, published in The Journal of Financial Economics.

Below are specifics on the adjustments we make based on Robo-Analyst findings in Rivian's S-1:

Income Statement: we made \$57 million in adjustments, with a net effect of removing \$35 million in <u>non-operating expenses</u>. You can see all the adjustments made to Rivian's income statement <u>here</u>.

Balance Sheet: we made \$781 million in adjustments to calculate invested capital, with a net effect of decreasing invested capital by \$725 million. The most notable adjustment was \$3 million in <u>operating leases</u>. This adjustment represented <1% of reported net assets. You can see all the adjustments made to Rivian's balance sheet <u>here</u>.

Valuation: we made \$5.4 billion in adjustments to shareholder value, all of which decreased shareholder value. The largest adjustment to shareholder value was \$5.2 billion in <u>preferred capital</u>. This adjustment represents 7% of Rivian's expected IPO valuation. You can see all the adjustments made to Rivian's valuation <u>here</u>.

This article originally published on <u>October 22, 2021</u>.

Disclosure: David Trainer, Kyle Guske II, Alex Sword, and Matt Shuler receive no compensation to write about any specific stock, style, or theme.

Follow us on <u>Twitter</u>, <u>Facebook</u>, <u>LinkedIn</u>, and <u>StockTwits</u> for real-time alerts on all our research.



## It's Official: We Offer the Best Fundamental Data in the World

Many firms claim their research is superior, but none of them can prove it with independent studies from highlyrespected institutions as we can. Three different papers from both the public and private sectors show:

- 1. Legacy fundamental datasets suffer from significant inaccuracies, omissions and biases.
- 2. Only our "novel database" enables investors to overcome these flaws and apply <u>reliable</u> fundamental data in their research.
- 3. Our proprietary measures of <u>Core Earnings</u> and <u>Earnings Distortion</u> materially improve stock picking and forecasting of profits.

#### Best Fundamental Data in the World

Forthcoming in <u>The Journal of Financial Economics</u>, a top peer-reviewed journal, <u>Core Earnings: New Data &</u> <u>Evidence</u> proves our Robo-Analyst technology overcomes material shortcomings in legacy firms' data collection processes to provide superior <u>fundamental data</u>, <u>earnings</u> models, and <u>research</u>. More <u>details</u>.

Key quotes from the paper:

- "[New Constructs'] Total Adjustments differs significantly from the items identified and excluded from Compustat's adjusted earnings measures. For example... 50% to 70% of the variation in Total Adjustments is not explained by S&P Global's (SPGI) Adjustments individually." – pp. 14, 1<sup>st</sup> para.
- "A final source of differences [between New Constructs' and S&P Global's data] is due to data collection oversights...we identified cases where Compustat did not collect information relating to firms' income that is useful in assessing core earnings." – pp. 16, 2<sup>nd</sup> para.

#### Superior Models

A top accounting firm features the superiority of our ROIC, NOPAT and Invested Capital research to Capital IQ & Bloomberg's in <u>Getting ROIC Right</u>. See the <u>Appendix</u> for direct comparison details.

Key quotes from the paper:

- "...an accurate calculation of ROIC requires more diligence than often occurs in some of the common, off-the-shelf ROIC calculations. Only by scouring the footnotes and the MD&A [ as New Constructs does] can investors get an accurate calculation of ROIC." – pp. 8, 5<sup>th</sup> para.
- "The majority of the difference...comes from New Constructs' machine learning approach, which leverages technology to calculate ROIC by applying accounting adjustments that may be buried deeply in the footnotes across thousands of companies." – pp. 4, 2<sup>nd</sup> para.

#### Superior Stock Ratings

Robo-Analysts' stock ratings outperform those from human analysts as shown in this <u>paper</u> from Indiana's Kelley School of Business. Bloomberg features the paper <u>here</u>.

Key quotes from the paper:

- "the portfolios formed following the buy recommendations of Robo-Analysts earn abnormal returns that are statistically and economically significant." pp. 6, 3<sup>rd</sup> para.
- "Our results ultimately suggest that Robo-Analysts are a valuable, alternative information intermediary to traditional sell-side analysts." – pp. 20, 3<sup>rd</sup> para.

Our mission is to provide the best fundamental analysis of public and private businesses in the world and make it affordable for all investors, not just Wall Street insiders.

We believe every investor deserves to know the whole truth about the profitability and valuation of any company they consider for investment. More details on our cutting-edge technology and how we use it are <u>here</u>.



## DISCLOSURES

New Constructs®, LLC (together with any subsidiaries and/or affiliates, "New Constructs") is an independent organization with no management ties to the companies it covers. None of the members of New Constructs' management team or the management team of any New Constructs' affiliate holds a seat on the Board of Directors of any of the companies New Constructs covers. New Constructs does not perform any investment or merchant banking functions and does not operate a trading desk.

New Constructs' Stock Ownership Policy prevents any of its employees or managers from engaging in Insider Trading and restricts any trading whereby an employee may exploit inside information regarding our stock research. In addition, employees and managers of the company are bound by a code of ethics that restricts them from purchasing or selling a security that they know or should have known was under consideration for inclusion in a New Constructs report nor may they purchase or sell a security for the first two days after New Constructs issues a report on that security.

## DISCLAIMERS

The information and opinions presented in this report are provided to you for information purposes only and are not to be used or considered as an offer or solicitation of an offer to buy or sell securities or other financial instruments. New Constructs has not taken any steps to ensure that the securities referred to in this report are suitable for any particular investor and nothing in this report constitutes investment, legal, accounting or tax advice. This report includes general information that does not take into account your individual circumstance, financial situation or needs, nor does it represent a personal recommendation to you. The investments or services contained or referred to in this report may not be suitable for you and it is recommended that you consult an independent investment advisor if you are in doubt about any such investments or investment services.

Information and opinions presented in this report have been obtained or derived from sources believed by New Constructs to be reliable, but New Constructs makes no representation as to their accuracy, authority, usefulness, reliability, timeliness or completeness. New Constructs accepts no liability for loss arising from the use of the information presented in this report, and New Constructs makes no warranty as to results that may be obtained from the information presented in this report. Past performance should not be taken as an indication or guarantee of future performance, and no representation or warranty, express or implied, is made regarding future performance. Information and opinions contained in this report reflect a judgment at its original date of publication by New Constructs and are subject to change without notice. New Constructs may have issued, and may in the future issue, other reports that are inconsistent with, and reach different conclusions from, the information presented in this report. Those reports reflect the different assumptions, views and analytical methods of the analysts who prepared them and New Constructs is under no obligation to insure that such other reports are brought to the attention of any recipient of this report.

New Constructs' reports are intended for distribution to its professional and institutional investor customers. Recipients who are not professionals or institutional investor customers of New Constructs should seek the advice of their independent financial advisor prior to making any investment decision or for any necessary explanation of its contents.

This report is not directed to, or intended for distribution to or use by, any person or entity who is a citizen or resident of or located in any locality, state, country or jurisdiction where such distribution, publication, availability or use would be contrary to law or regulation or which would be subject New Constructs to any registration or licensing requirement within such jurisdiction.

This report may provide the addresses of websites. Except to the extent to which the report refers to New Constructs own website material, New Constructs has not reviewed the linked site and takes no responsibility for the content therein. Such address or hyperlink (including addresses or hyperlinks to New Constructs own website material) is provided solely for your convenience and the information and content of the linked site do not in any way form part of this report. Accessing such websites or following such hyperlink through this report shall be at your own risk.

All material in this report is the property of, and under copyright, of New Constructs. None of the contents, nor any copy of it, may be altered in any way, copied, or distributed or transmitted to any other party without the prior express written consent of New Constructs. All trademarks, service marks and logos used in this report are trademarks or service marks or registered trademarks or service marks of New Constructs. Copyright New Constructs, LLC 2003 through the present date. All rights reserved.