Closing ETF Price as of 04/09/2024: \$73.56

Dividend Yield: 2.8%

# SLX

# **Very Attractive Rating**

### Van Eck VanEck ETF Trust: VanEck Steel ETF

Predictive Ra	ting	Very Attractive		
Quality of Earnings Components: Ratings & Values				
Attractive	Economic vs Reported EPS	Positive EE		
Neutral	Return on Invested Capital (ROIC)	10%		
Valuation Cor	mponents: Ratings & Values			
Attractive	Free Cash Flow Yield	5%		
Neutral	Price to Economic Book Value Ratio	1.7		
Neutral	Growth Appreciation Period	18 year(s)		
Fund Expense	es: Rating & Value			
Attractive	Total Annual Costs	0.62%		

- We strongly recommend investors buy SLX.
- SLX ranks in the 92nd percentile of the 650+ ETFs we cover.
- Positive EE means that economic earnings are positive because the ETF's ROIC is greater than its WACC.
- The Price to Economic Book Value Ratio compares market expectations for future cash flows to existing cash flows. When the ratio is greater than one, the market predicts cash flows will increase, and vice versa.
- Growth Appreciation Period measures the number of years of future profit growth implied by the stock price.
- Get Connected & Get an Edge. <u>Join our Live Webinars</u>.
   Meet our team. Stay up-to-date on the latest research. Learn from experts & the community.

### **ETF Details**

Net Asset Value (\$MM)	\$112.40
Issuer	Van Eck Associates Corporation
Category	Basic Materials
Index	Amex Steel
Management Style	Passive
Exposure	Long
Inception Date	10/10/2006
Number of Holdings	24
Avg. Daily Volume (3 Mo.)	19,319
Geography	Global

### **Predictive Rating Methodology**

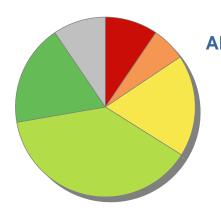
Our predictive rating is based on the aggregation of our financial models for the ETF's holdings, the fund's expenses, and the fund's overall rank.

Our ETF models enable us to asses the profitability and valuation of an ETF just like a stock.

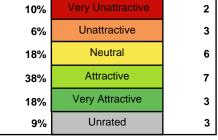
### **Total Annual Costs**

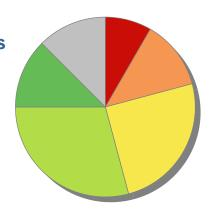
Expense Ratio	0.56%
<b>Total Annual Costs</b>	0.62%
Rank (percentile)	35%

SLX's Accumulated Total Costs are \$1,416.43 over 10 years assuming a \$10,000 investment and 10% returns.









# **Top 5 Holdings**

-	
Rio Tinto, PLC (RIO)	10.3%
Vale S.A. (VALE)	10.0%
Nucor Corporation (NUE)	7.8%
United States Steel Corp (X)	5.4%
Steel Dynamics, Inc. (STLD)	5.3%

Our Predictive ETF Rating includes an analysis of the total cost of owning an ETF. Please contact us for more information.

# **Capitalization Exposure**

Large Cap	54%
Mid Cap	33%
Small Cap	4%

## RELIABLE RESEARCH

04/10/2024

## **Explanation of Predictive ETF Rating System**

<u>Predictive ETF Ratings</u> enable smarter investing by assessing the key drivers of future fund performance. We start by analyzing every fund holding based on New Constructs' <u>stock ratings</u>, which are regularly featured as among the best by <u>Barron's</u>.

	Portfolio Rating					
Predictive Rating	Quality of Earnings		Valuation			Total Annual Costs Rating
	Economic vs Reported EPS	Return on Invested Capital (ROIC)	FCF Yield	Price-to-EBV Ratio	Growth Appreciation Period (yrs)	_
Very Unattractive	Misleading Trend	Bottom Quintile	< -5%	> 3.5 or -1 < 0	> 50	> 4%
Unattractive	False Positive	4th Quintile	-5% < -1%	2.4 < 3.5 or < -1	20 < 50	2% < 4%
Neutral	Neutral EE	3rd Quintile	-1% < 3%	1.6 < 2.4	10 < 20	1% < 2%
Attractive	Positive EE	2nd Quintile	3% < 10%	1.1 < 1.6	3 < 10	0.5% < 1%
Very Attractive	Rising EE	Top Quintile	> 10%	0 < 1.1	0 < 3	< 0.5%

### It's Official: We Offer the Best Fundamental Data in the World

Many firms claim their research is superior, but none of them can prove it with independent studies from highly-respected institutions as we can. Three different papers from both the public and private sectors show:

- 1. Legacy fundamental datasets suffer from significant inaccuracies, omissions, and biases.
- 2. Only our "novel database" enables investors to overcome these flaws and apply reliable fundamental data in their research.
- 3. Our proprietary measures of Core Earnings and Earnings Distortion materially improve stock picking and forecasting of profits.

#### Best Fundamental Data in the World

Forthcoming in The Journal of Financial Economics, a top peer-reviewed journal, Core Earnings: New Data & Evidence proves our Robo-Analyst technology overcomes material shortcomings in legacy firms' data collection processes to provide superior fundamental data, earnings models, and research. More details.

#### Key quotes from the paper:

- "[New Constructs'] Total Adjustments differs significantly from the items identified and excluded from Compustat's adjusted earnings
  measures. For example... 50% to 70% of the variation in Total Adjustments is not explained by S&P Global's (SPGI) Adjustments individually."
- "A final source of differences [between New Constructs' and S&P Global's data] is due to data collection oversights... we identified
  cases where Compustat did not collect information relating to firms' income that is useful in assessing core earnings." pp. 16, 2<sup>nd</sup> para.

#### Superior Models

A top accounting firm features the superiority of our ROIC, NOPAT, and Invested Capital research to Capital IQ & Bloomberg's in Getting ROIC Right. See the Appendix for direct comparison details.

#### Key quotes from the paper:

- "...an accurate calculation of ROIC requires more diligence than often occurs in some of the common, off-the-shelf ROIC
  calculations. Only by scouring the footnotes and the MD&A [as New Constructs does] can investors get an accurate
  calculation of ROIC." -pp. 8, 5th para.
- "The majority of the difference... comes from New Constructs' machine learning approach, which leverages technology to calculate ROIC by applying accounting adjustments that may be buried deeply in the footnotes across thousands of companies." -pp. 4, 2<sup>nd</sup> para

#### Superior Stock Ratings

Robo-Analysts' stock ratings outperform those from human analysts as shown in this paper from Indiana's Kelley School of business. Bloomberg features the paper here.

#### Key quotes from the paper:

- "the portfolios formed following the buy recommendations of Robo-Analysts earn abnormal returns that are statistically and economically significant." -pp. 6, 3<sup>rd</sup> para.
- "Our results ultimately suggest that Robo-Analysts are a valuable, alternative information intermediary to traditional sell-side analysts." -pp. 20, 3<sup>rd</sup> para.

Our mission is to provide the best fundamental analysis of public and private businesses in the world and make it affordable for all investors, not just Wall Street insiders.

We believe every investor deserves to know the whole truth about the profitability and valuation of any company they consider for investment. More details on our cutting-edge technology and how we use it are here.



### RELIABLE RESEARCH

04/10/2024

#### **DISCLOSURES**

New Constructs®, LLC (together with any subsidiaries and/or affiliates, 'New Constructs') is an independent organization with no management ties to the companies it covers. None of the members of New Constructs' management team or the management team of any New Constructs' affiliate holds a seat on the Board of Directors of any of the companies New Constructs covers. New Constructs does not perform any investment or merchant banking functions and does not operate a trading desk.

New Constructs' Stock Ownership Policy prevents any of its employees or managers from engaging in Insider Trading and restricts any trading whereby an employee may exploit inside information regarding our stock research. In addition, employees and managers of the company are bound by a code of ethics that restricts them from purchasing or selling a security that they know or should have known was under consideration for inclusion in a New Constructs report nor may they purchase or sell a security for the first 15 days after New Constructs issues a report on that security.

#### **DISCLAIMERS**

The information and opinions presented in this report are provided to you for information purposes only and are not to be used or considered as an offer or solicitation of an offer to buy or sell securities or other financial instruments. New Constructs has not taken any steps to ensure that the securities referred to in this report are suitable for any particular investor and nothing in this report constitutes investment, legal, accounting or tax advice. This report includes general information that does not take into account your individual circumstance, financial situation or needs, nor does it represent a personal recommendation to you. The investments or services contained or referred to in this report may not be suitable for you and it is recommended that you consult an independent investment advisor if you are in doubt about any such investments or investments or investment services.

Information and opinions presented in this report have been obtained or derived from sources believed by New Constructs to be reliable, but New Constructs makes no representation as to their accuracy, authority, usefulness, reliability, timeliness or completeness. New Constructs accepts no liability for loss arising from the use of the information presented in this report, and New Constructs makes no warranty as to results that may be obtained from the information presented in this report. Past performance should not be taken as an indication or guarantee of future performance, and no representation or warranty, express or implied, is made regarding future performance. Information and opinions contained in this report reflect a judgment at its original date of publication by New Constructs and are subject to change without notice. New Constructs may have issued, and may in the future issue, other reports that are inconsistent with, and reach different conclusions from, the information presented in this report. Those reports reflect the different assumptions, views and analytical methods of the analysts who prepared them and New Constructs is under no obligation to insure that such other reports are brought to the attention of any recipient of this report.

New Constructs' reports are intended for distribution to its professional and institutional investor customers. Recipients who are not professionals or institutional investor customers of New Constructs should seek the advice of their independent financial advisor prior to making any investment decision or for any necessary explanation of its contents.

This report is not directed to, or intended for distribution to or use by, any person or entity who is a citizen or resident of or located in any locality, state, country or jurisdiction where such distribution, publication, availability or use would be contrary to law or regulation or which would be subject New Constructs to any registration or licensing requirement within such jurisdiction.

This report may provide the addresses of websites. Except to the extent to which the report refers to New Constructs own website material, New Constructs has not reviewed the linked site and takes no responsibility for the content therein. Such address or hyperlink (including addresses or hyperlinks to New Constructs own website material) is provided solely for your convenience and the information and content of the linked site do not in any way form part of this report. Accessing such websites or following such hyperlink through this report shall be at your own risk.

All material in this report is the property of, and under copyright, of New Constructs. None of the contents, nor any copy of it, may be altered in any way, copied, or distributed or transmitted to any other party without the prior express written consent of New Constructs. All trademarks, service marks and logos used in this report are trademarks or service marks or registered trademarks or service marks of New Constructs.

Copyright New Constructs, LLC 2003 through the present date. All rights reserved.